



ICONIC BRITISH MADE BATHROOMS

Devoted to quality, for lasting luxury.

This isn't merely a phrase, it's the ethos that underpins everything we do and everything we create here at Thomas Crapper & Co.

Since 1861, we have designed and created bathrooms that have longevity at their heart. Each and every product is meticulously made, not only for the exceptional quality and craftsmanship it exudes, but also for the fact that it will give many years of luxurious service.

As the antithesis to today's throwaway society, we at Thomas Crapper strive to do things differently, creating products that are made responsibly, with a low carbon footprint using suppliers close to our home in Yorkshire, England.

For over 150 years, we have remained true to the belief that buying well means you buy only once, and it is this unerring devotion to quality that has seen the company awarded several Royal Warrants.

Sometimes, it's the little touches that can make all the difference. Our meticulous attention to detail leads us to create only the very finest products, which we are delighted to share with you in our brochure.


The Grupper

Telephone: +44 (0) 1789 450522 | E-mail: wc@thomas-crapper.com













Complementary basins and furniture

Our Indigo Blue furniture is shown here with the optional antique mirror effect doors, ideal to add interest and a point of difference to your bathroom.

The twin Harwood basins are finished in a hardwearing silky touch glaze to complement the Indigo Blue furniture. Together with the wall-mounted Marmor wall mixer, with white marble handles the whole ensemble coordinates beautifully.



Viceroy® WC set with Marlborough round basin and Spitfire taps.

Aluxurious

bathroom setting

An evocative bathroom setting shows our Marlborough round basin off to finest effect, especially when it is suspended on large brackets and set off beautifully with the Spitfire basin tap in our brushed brass finish.



The smooth, brushed brass of our Spitfire tap handle shows the attention to detail that is so important to us and has become the hallmark of Thomas Crapper luxury and craftsmanship.



The authentic styling of our large decorative brackets, finished in brushed brass. The unique pattern is taken from an original Victorian basin bracket and serves as a nod to our legacy and history.

Marlborough round washbasin & pedestal

The Marlborough round basin offers the ultimate in design flexibility with its practical dimensions and a variety of tap-hole options.

The large bowl and useful tap ledge make the Marlborough ideal for family bathrooms, this basin can also be mounted on large brackets for a wall-hanging option.



Classical soap dispenser holder

Proudly manufactured in Britain and designed specifically to hold our superb range of liquid soaps and hand lotions.

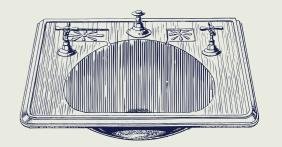




Resolute

basin

Inspired by an original design from our 1907 catalogue, the Resolute basin features striking Union flag soap recesses. It was originally named Lavatory No. 35, with a starting price of 79/6d.





The 1920 three tap-hole basin mixer

The 1920 three tap-hole basin mixer, showing the quality and detail that are so important to us here at Thomas Crapper.

brassware —

Choose your ideal taps

Choosing your taps

Our first piece of advice on choosing your perfect bathroom taps would be to liaise with your local Thomas Crapper retailer as they have the necessary experience and local knowledge of water pressures etc.

That said, we hope the following general advice will help you in making a choice of style and design for your new bathroom.



1920 Cross-head 3 tap-hole deck basin mixed



Marlborough cloakroom pillar taps

Traditional and Classic

In keeping with our long and esteemed history, we have complete ranges of classically styled taps. The three ranges; 1920 Cross-head, 1920 Lever and the Marlborough collection all have a number of basin mixer and bath filling options.

These three ranges are available in Chrome, Nickel and unlacquered Polished Brass. All of these finishes will create a stunning look in your bathroom, with our unlacquered Polished Brass in particular offering a 'live' finish that will patina beautifully with age.

Modern or Industrial

As we move our brand into the modern era demand for more industrial, mid century styling is getting stronger. We have therefore recently introduced three more contemporary styled ranges of taps; Spitfire, Fontley and Marmor. These ranges include wall and deck-mounted basin mixers, together with bath filling and showering options.

These brassware ranges are available in Chrome, Nickel and unlacquered Polished or Brushed Brass, with matching waste fittings and accessories available in all four finishes. As with our Traditional ranges, the Polished and Brushed brass options are unlacquered with a 'living' finish that will patina and age gracefully over time.



Fontley monobloc basin mixer





Marmor monobloc basin mixer




Spitfire 3 tap-hole deck basin mixer





Marlborough

The inspiration for our Marlborough basin is an original washbasin from our 1908 catalogue. Thomas Crapper products are often copied but seldom surpassed in quality or design.





Twin washstands in polished nickel

Exquisite detailing sets this shower rose apart A solid wooden handle shouts quality (trains) 1920 exposed shower valve, Comtesse basin with 1920 lever monobloc tap. www.thomas-crapper.com

Comtesse

basin & 1920 shower

Based on an original 1920's French design, the flowing curves of the Comtesse basin are perfectly complemented by our exceptional 1920 brassware range.



For a luxurious shower experience, the bathroom setting can be enhanced with the 1920 exposed shower.



This image highlights the Comtesse's unique anti-splash roll in the basin.





Inspired practicality

We have taken inspiration from our original products and brochure images and brought this look right up to date with the use of modern materials such as this quartz countertop. These countertops are hand-made in Britain from a practical, modern alternative to the marble that would originally have been used.

Quartz is a man-made material that incorporates crushed quartz, silica and granite combined with hi-tech resins to create a beautiful product that is hard-wearing and will prove more resistant to staining than marble.





Single quartz washstand

1920 style...

Our 1920 showering products offer classical styling with the unmistakable mark of high-quality components. Whether you are looking for the theatre of a heavy pattern exposed shower or the more understated elegance of a concealed fitting, we are sure the 1920 range can answer your needs.





— Thomas Crapper — Create the feel

With its knurled hand-wheel control and simple, minimal lines the Fontley two-way concealed shower epitomises the latest industrial style, which is currently very much in vogue. Available in Chrome, Nickel, Polished or Brushed Brass, the Fontley showers can be combined with the Montero shower ancillaries for the ultimate in flexibility. You can choose different sizes of shower heads, hand showers or ceiling mounted showering options, together with a wide range of high-quality accessories to create a showering haven in your own home.





If you are looking for mid-century chic and something a little different then why not consider our Spitfire shower? Available as a two-way concealed valve, with separate flow and temperature controls for your showering comfort.

Our Marmor range elegantly combines classic feel with modern looks.

www.thomas-crapper.com water www.thomas-crapper.com 27

814 cast metal

low-level cistern in bespoke Mouse Grey

Our iconic model 814 cast cisterns are a faithful reproduction of an original Thomas Crapper cast iron cistern, which was unearthed a number of years ago during the refurbishment of a period Victorian property.

The piece was lovingly restored and then sent to an artisan master-founder for the creation of the tools and moulds that we still use to this day.

Unlike their cast iron predecessors, our model 814 cisterns are now manufactured using marine-grade aluminium alloy and are available in both high-level and low-level variants.

We also offer the 814 cisterns in our unique solid brass option.

The look is completed with our unique 'beer-pull' cistern lever arrangement. This style of cistern lever was used in rare examples of Edwardian cisterns; we liked the style so much that we asked our craftsmen to make the modern version you see in our range today.





814 cast brass cistern

Our model 814 cast cisterns are faithful reproductions of an original cistern that is being carefully preserved in the Thomas Crapper company museum. The illustration, taken from our 1904 catalogue, shows the meticulous level of accuracy that we worked to in order to reproduce this classic piece of history.

Cast from solid brass and hand polished for many hours to create the rich, indulgent lustre you see here, this unique brass cistern will add true beauty to any bathroom design.





Marlborough polished brass paper holder

The authentic detailing of our Marlborough accessories is unparalleled.



814 low-level WC set with Comtesse pan and Downham basin with 1920 lever taps.

Downham basin

Carefully hand-crafted in Lancashire using age old skills and a time-honoured manufacturing process, the Downham is a stunning example of a fireclay cloakroom basin.

Available in a choice of designs and colours, the fireclay range is inspired by original fireclay basin designs from our early 1900's catalogues.



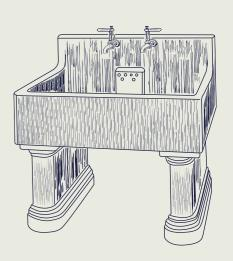


For a luxurious finishing touch, the Elegant ceramic soap dispenser is ideal for any bathroom or cloakroom.



Sawley

Slightly more understated than their counterparts, which are accentuated by a Thomas Crapper plaque on the front, our Sawley and Chatburn basins proudly feature the signature logo as a permanent glazed transfer in the bowl.





Sawley fireclay cloakroom basin



Bentham

basin

With compact but practical dimensions, the Bentham is one of our latest cloakroom basins and its striking style adds a unique beauty to any cloakroom or en-suite setting.

The basin is furnished with either a right or left-side single tap hole and is also available without a tap hole for wall-mounted brassware.

To tie-in with the latest design styles, we've recently introduced the Bentham in Indigo Blue and Forest Green. These darker hues perfectly coordinate with our polished brass or new brushed brass taps and fittings.



Bentham basin

Bentham basin shown here in semi-matt Forest Green, it is also available in Indigo Blue and Gloss White.

Achieve the look

The style boards shown outline the initial design ideas for the roomset we created to showcase the new Bentham basin in Indigo Blue.

The design for the Bentham roomset was inspired by the vision of a cloakroom in a suburban home.

The house may well have a contemporary 'main' bathroom and en-suite, but this setting was visualised for homeowners who prefer a touch of theatre in their downstairs cloakroom.



— going suburban create the look





Small but perfectly formed

Our Bentham basin has quickly become one of our best sellers, due to its compact but practical dimensions.

We have taken note of this success and have decided to build on it with the addition of this hand-made furniture unit.

The unit is supplied with useful internal shelf and soft-close hinges on the door. We can supply this beautiful unit in Indigo Blue, Forest Green and Oak to complement or contrast with the Bentham basins.



Interior of the Bentham cloakroom unit



Horton basin

Inspired by one of the original fireclay basins from our 1901 catalogue, our new Horton basin is available in the latest colours; Indigo Blue, Forest Green and of course, White. For a more contemporary bathroom setting, the semi-matt finish is perfectly complemented by our polished brass taps.





Horton basin in Indigo Blue with polished brass Marmor tap



Venerable

back-to-wall

Although the Venerable back-to-wall WC pan is a recent addition to our range, the idea is steeped in history. Originally featured in our 1897 catalogue and using a high-level cistern and flush pipe, the concept at the time demonstrated the spirit of innovation that has become a hallmark of the Thomas Crapper name.

Our modern iterations of the back-to-wall toilets incorporate cisterns concealed behind the wall and are operated using a flush plate, available in Chrome, Nickel, Polished Brass or Brushed Brass.





Marlborough cloakroom basin

Small but perfectly formed, the Marlborough cloakroom basin features a surprisingly deep bowl for such a compact basin. Available in White or Antique White and partnered with our cloakroom brackets and Marlborough cloakroom taps, this basin will add a touch of panache to any cloakroom setting.





— Thomas Crapper —

Showering perfection

With a choice of traditional, modern or industrial styled showers and a variety of finishing options, we hope you will be able to find your ideal shower fitting from our extensive range.





The Ovington shower collection is based on a traditional design with beautiful authentic details to set it apart from others in the market.

There are both exposed and concealed versions and they are made to complement our Marlborough taps, although you can of course pair them with a brassware choice of your own.





The Marmor

The Marmor showers are defined by their simple, modern aesthetic, combined with real marble handles created to complement any marble elements in your bathroom.

The options include a thermostatic concealed shower valve, which can be combined with marble headed divertor valves to create a showering system that can be used to control a number of showering or bathing options when combined with the Montero shower ancillary range.







A smart use of space

A touch of luxury inspired by this image from our 1897 brochure. Although our pans don't include the Three Feathers design any longer the classic lines of the Venerable pan sit well in any surroundings.

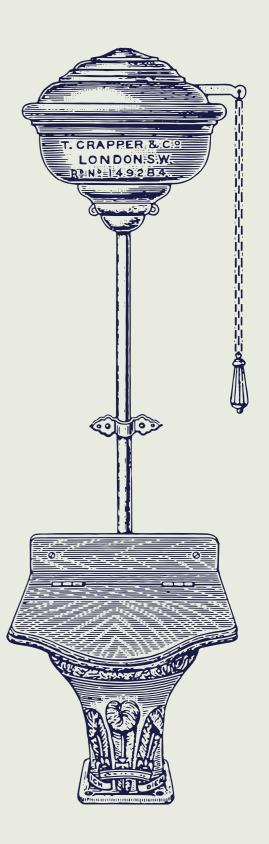
Small spaces can be imbued with a touch of luxury by using our 814 high-level set and Harwood basin, shown here. With a relatively small projection the high-level set and Throne seat brings a wonderful point of difference and glamour to any smaller space. Coupled with our beautiful Harwood basin and 1920 taps, any smaller space can be maximised. As always, a range of colour finishes, such as the Blue Anthracite Harwood basin, and other options allow a touch of personalisation beyond the everyday.



Our 814 High-Level Cistern is available in Polished Aluminium which complements most design schemes.



Our Harwood basin is available in Blue Anthracite, above, White, main picture and Indigo Blue or Forest Green.





The Black or White quartz countertops match the handles of the Marmor brassware range to complete the co-ordinated look of the bathroom.

814 cast cisterns in any colour!

This is our iconic 814 cast metal cistern, shown here as the low-level version, the colour is Mouse Grey. There is an almost endless flexibility of choice available, for a small extra cost you can choose from over 2,000 RAL colours to achieve exactly the colour you would like for your bathroom design scheme.



814 cast metal cistern - Mouse Grey (RAL 7005)

'Scandi'

The 'Scandi' design feel tends to be defined by light walls, which emphasise light and a neutral colour palette with handles of the brassware, the striking




Scandi create the look











Double basins

This double washstand features our beautiful quartz countertops combined with the stunning Spitfire brassware. These countertops are available in Black or White, both of which feature interesting and contrasting veins of colour.

The washstand metalwork is available in Chrome, Nickel, Polished or Brushed Brass to complete the luxurious look and feel.



Fine edge detail of our quartz countertops

— Thomas Crapper

It's in the detail

The Marlborough range of accessories were originally created when one of our previous company Chairmen found a small selection of original Victorian bathroom accessories at an antiques salvage fair.



Our Elegant accessory range, like our other accessory ranges, is made from solid brass for long-lasting service and good looks.



The Classical range is all hand-made in Britain from solid brass with our brand name proudly engraved on the back-plates and are available in Chrome, Nickel and Polished Brass.



The clips that we supply with our high-level flush-pipes are cast from brass and have our name proudly emblazoned on one, with the second having a rubber buffer to protect both the seat and flush-pipe once installed.





Our waste, plug and chain sets are made from more than ten individual components, all of which are individually polished or plated before being assembled by hand, here in the UK. The rubber plug is made slightly oversized so that as the rubber wears over the years, the plug will continue to fit the waste.

www.thomas-crapper.com www.thomas-crapper.com



A classic family bathroom

Our model 814 cast metal cistern toilet set, and Marlborough washbasin are accentuated perfectly against a backdrop of Victorian style tiles.



Marlborough basin suspended on large Thomas Crapper brackets.



The low-level 814 cistern features our unique 'beer pull' lever, which operates a water saving, British-made dual flush mechanism.

— Thomas Crapper —

Co-ordination is key

We have a fantastic range of bathroom basins available in White, Indigo Blue and Forest Green. We have recently introduced a range of bathroom furniture in the same colours so you can coordinate furniture and basins within your bathroom. We have double or single vanity units and even a petite cloakroom unit to fit our best-selling Bentham basin.









Our Marmor brassware range has been developed to match the quartz countertops that we offer for furniture or washstands. The Marmor taps and showers have a choice of white or black marble handles and are available in Chrome, Nickel, Polished or Brushed Brass for

your complete flexibility of choice.









To continue our theme of coordinated attention to detail we have a range of cabinet handles, which match our taps in Chrome, Nickel, Polished or Brushed Brass. We even offer a handle with knurling detail to match our Fontley taps.





Devoted to quality for lasting luxury

Thomas Crapper born in Thorne - Yorkshire.

> & Co Ltd. receives its first patent

> > 1884

Marks &

Spencer founded.

1881

Thomas created the world's

first bathroom showroom in Marlborough Road, Chelsea.

1870

1853 plumber to his brother George in Chelsea.

> Ltd. is established, based at Marlborough Cottages,

1861

The origin of species by Charles Darwin

1859

first published.

1886

1886

Thomas Crapper & Co Ltd. were engaged by The Royal sanitaryware and drainage at

The company receives its second patent for an

Thomas Crapper & Co Ltd.

Warrant as a result of the

work carried out at

1892

1893 time for a foot lever

1900

The company supply more bathroom products for Sandringham House, following a devastating fire and

1901


The iconic 814 "valveless


second Royal Warrant from HRH Prince of Wales.

The company then receives its third Royal Warrant from His Majesty King Edward VII.


being built.











1904

retired and sold the usiness to his nephew George Crapper and business partner

incorporated with

1904

Ford model B

1910 Thomas Crapper died End Cemetery.

receives its fourth Royal Warrant from His Majesty George V

1925 the League of Robert M Wharam Chairman of Thomas Crapper & Co Ltd. is the Royal Warrant

Holders Association. World War II.

1937

1969

When RG Wharam dies

leaving no heirs the

company is sold to

another London based

sanitaryware company Boldings Ltd.

The assets of Boldings Group (including Thomas purchased by Mr Stepher

Thomas Crapper & Co Ltd. purchased 120 Kings Road, Chelsea for a new

1907

trade from 120 Kings Road building a strong reputation for high quality products

1920

the United

1920S

1914-1918

The Marlborough works are sold and a large extension is built onto the back of 120 Kings Road for use 1969-1998

1963

The company lies dormant under the ownership of Mr Cowell.



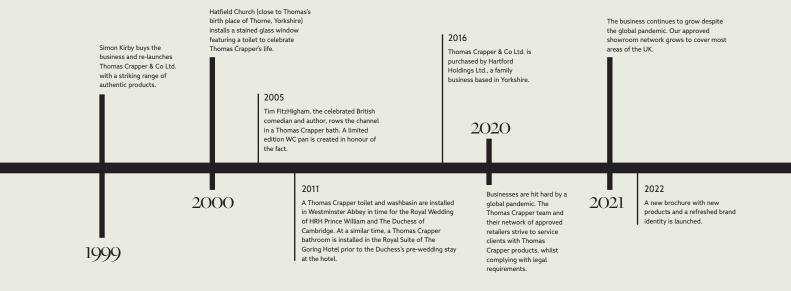



















Iconic British made bathrooms

London 1870

World's first bathroom showroom

This image from 1963 serves to remind us of our heritage, and the fact that Thomas Crapper opened the world's first bathroom showroom in Chelsea, London in 1870.

The showroom excelled in supplying high quality bathroom products with superb customer service. This ethos continues today and although we no longer own the Chelsea showroom we now have a carefully selected network of independent bathroom specialists all of whom continue in the spirit of the original 'Crapper' showroom.



For details of your local approved showroom please visit our website www.thomas-crapper.com or call +44 (0) 1789 450522. We'll be happy to advise you.



Colour Guide

Cast Metal Cisterns Available Colours:



Primed for Painting RAL 7035



RAL 6028



'Crapper' Red



RAL 9003







Notes: The letters and outline of the cartouche are supplied powder coated to match the cistern. They can be painted on site to your own requirements.

All our cast metal cisterns are supplied with a plastic liner to help reduce condensation and noise.

Pottery (Toilets and Cisterns etc.) Available Colours:





Fireclay Basin Colours (inc White)







Notes: Not all pottery is available in every colour. Please check individual products

Woodwork (Seats and Pattresses) Available Colours:











Notes: Throne seats are not available in Black. Blue or Green.

Metalwork (Taps, Flushpipes etc.) Available Colours:









Notes: All our Polished Brass, Brushed Brass and Brushed is 'Live', i.e. not lacquered. This means that it will need cleaning from time to time to maintain its lustre.



We have introduced a service to offer our 814 cast metal cisterns in any RAL colour, as a special order service, adding to your bespoke option choices.

Cast metal cisterns and brackets

We are proud that all our metal brackets and cisterns are cast by hand, they are not machine made. This means that on occasion there will be surface marks or imperfections, our brackets and cisterns are then polished by hand and most of these surface marks will be removed. We consider these to be part of the beauty and authenticity of our products, and as such we ask for your understanding of the hand-made nature of the products.







In association with Just One Tree, we commit to plant a tree for every wooden seat we sell.

Warranties and General Product Notes (UK and Ireland)

All guarantees offered here are subject to the products being installed, maintained and cleaned in accordance with our guidelines. If products are not installed, maintained or cleaned in this manner any guarantees may be rendered invalid. We strongly recommend that you use an experienced plumber, ideally one who is a member of a recognised trade body for the installation of your new Thomas Crapper products.

Vitreous China (Pottery).

Vitreous china is an extremely durable, non-porous material: however, it is also a brittle material and should not be subjected to undue stress. Particular care should be taken when fitting basin waste fittings, taps and the screws for WC Pans. Thomas Crapper and Company pottery carries a 25-year quarantee against failures caused by manufacturing defects.

Taps and Showers.

Thomas Crapper taps carry a 10-year mechanical guarantee against manufacturing defects. This guarantee excludes plated or polished surfaces and replaceable parts that are subject to normal use and wear such as washers, ceramic discs etc.

Our showers have a 2-year mechanical guarantee against manufacturing faults in material and workmanship.

Furniture.

Thomas Crapper bathroom furniture is manufactured from a combination of solid and veneered wood panels and frames. Whilst every care is taken in the manufacture of this furniture, due to the nature of the products there may be slight variations in grain pattern and colour between individual pieces, this is considered part of the appeal of natural timber. Our furniture products are guaranteed against manufacturing defects for a period of 2-years.

Basin stands.

Basin stands are guaranteed against manufacturing defect for a period of 5-years, this quarantee excludes plated or polished finishes

Thomas Crapper toilet seats are carefully manufactured from solid timber, which is then lacquered for protection, however water should not be allowed to remain on the seat for any length of time. As timber is a natural product some variation in grain a colour may occur between individual pieces. Our toilet seats are guaranteed against manufacturing defect for a period of 2-years.

NB: Please ensure the WC pan is installed level. If the WC pan is not level, it may cause the seat to split, this is NOT a manufacturing fault.

Cistern fittings.

All Thomas Crapper WC pans and cisterns are designed to flush at 6 litres in accordance with the required standards. Cisterns are supplied with the appropriate flushing valves, levers and flush pipes to ensure optimum performance. We cannot accept any responsibility for product performance where products have been badly installed or substitutions have been made. Cistern fittings are guaranteed against manufacturing defect for a period of 2-years.

General Installation Instructions

Thomas Crapper products are manufactured to the highest standards, with each piece subject to many quality control steps throughout the manufacturing process. Vitreous china manufacturing is a craft, not a machine finished process; this means that some variation may occur between individual pieces of sanitaryware, this is perfectly normal and within the accepted industry quality parameters.

Please see below some important notes on particular details regarding the installation of our products.

Screws

We supply BRASS or STAINLESS STEEL slottedhead screws, which cannot rust, with our products. Modern, cross-head screws should not be used, as most cross-head screws are made of ordinary steel; they will corrode over time (even if they are zinc plated) and damage can be caused to the product. This applies even to screws that are out of sight; for example, inside the cistern.

Inlet valve

The cistern inlet valve must be adjusted so that the cistern fills to the water line, marked 'WL' or Water Line inside, this is to ensure that the cistern meets water regulations.

The brackets for our cisterns, basins and seats are 'handed', that is, one is made to be seen from the left, while the other is cast to be viewed from the right. Please ensure that they have been installed correctly.

Water-flow restrictor.

A water-flow restrictor is supplied in the flushing fitting pack of the high-level cisterns. This plastic disc (with a hole in the centre) should be fitted into the inlet hole of the WC pan before fitting the translucent 'finned' internal connector, which is supplied with the WC.

General Care Instructions

We suggest that all Thomas Crapper & Co Ltd. products are installed in compliance with current Water Regulations by a qualified plumber, preferably one who is registered with a recognised trade body.

Vitreous china items (pottery).

These should be cleaned using a mild cream cleaner, it should be applied using sponge or damp cloth, then rinsed thoroughly using clean water. Do not use abrasive or highly caustic cleaners (e.g. Mr Muscle). We recommend that you do not place bleach or water colouring blocks inside the cisterns.

Nickel and Chrome plated items.

Plated items should be cleaned using warm, soapy water, then dried with a soft cloth. Occasionally, a non-abrasive brass or chrome polish can be used if necessary to remove stubborn stains. Please do not use bleach, de-scaling solutions or abrasive cleaning products as these may damage the plated surface.

These products are made of solid brass, which is hand-polished. No lacquer or plating has been applied. This finish will need regular polishing to maintain its lustrous shine. We suggest the use of a proprietary brass polish, such as Brasso.

Wooden items

Products such as wooden seats should be cleaned with a mild antibacterial liquid on a damp cloth. The seat should be dried with a separate dry cloth. Please do not soak or use bleach. Splashes or condensation should be wiped from the surface as soon as possible. Once fully dry after cleaning, the seat can be polished with a non-silicone wax.

Painting Instructions.

814 Cast Metal Cisterns (Primed ready for painting).

We suggest that you begin with an oil-based under-coat, followed by one or two applications of an oil-based top-coat. We recommend 'eggshell' or 'satin' finish, but gloss can also be used if preferred. Several coats applied with a brush looks more traditional if you require an authentic finish.

Picking-out the letters on the front of the body.

It is not essential to paint the letters on the front of the cistern as they are cast to stand proud of the cistern body and are usually quite legible. If desired, however the letters can be highlighted by painting in a contrasting colour. We have found the best results from using cellulose paint pens, available to buy from most major stationers, online or from our office (Telephone +44 (0) 1789 450522).

- ® = Registered Trade Mark
- ® = Registered Design



Photographic Credits:

All tiles used in photography are from the Thomas Crapper tile range, with the exception of some tiles used in the Leighton bath set.

Cast Iron Radiator on the brass cistern cloakroom set: Kindly loaned by UK Architectural Antiques Ltd. Hill Farm, 84 Hayfield Hill, Cannock Wood, Staffs, WS15 4RU.

Paints used on many of the photographic sets throughout this brochure are from the Crown Paints Period Collection.

Wall panel details and ceiling roses for many sets supplied by:

Orac UK Unit 8 City Business Centre, 6 Brighton Road, Horsham RH13 5BB @ OracDecor UK (Insta) www.oracdecor.com T: 01403 240102

Agata: With thanks for the kind supply of the walk-in shower glass screen on pages 4-5.

Agata, Brookfield, Harrowbrook Industrial Estate, Hinckley, Leicestershire LE10 3DU

Email: sales@agata.co.uk Telephone: 01455 896500 Brick effect panels on the brass cistern cloakroom set and the decorative plasterwork on the double washstand set kindly supplied by:

Designer Walls and More www.designer-walls.co.uk

Traymate:

With thanks for the kind supply of the walk-in shower tray on pages 4-5. Traymate Products Limited (TMUK)

Ensign Estate, Botany Way, Purfleet, Essex RM19 1TB

Email: info@traymateproducts.com Telephone: 01708 869 490

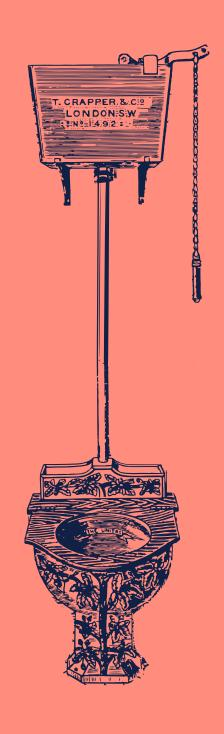
Thomas Crapper & Co. Ltd. strive for excellence and perfection in all our work. This brochure has been printed to the highest standard available and we would ask customers to be aware that colour reproduction is as accurate as the printing process allows. We reserve the right to change prices and specifications. All our goods should be installed by a suitably qualified person. Please inspect all goods before installation because we cannot accept liability for any issue regarding quality, colour, texture, shade and finish once the product has been installed. Any prices shown include VAT. E&OE. November 2022. Ref: 1029080







www.thomas-crapper.com





T: +44(0)1789 450522 www.thomas-crapper.com