


Price Guide





Liberty	04-10
Innov8	11-15
Embrace	16-17
Haven8	18-19
Haven6	20-22
Haven6 Black Frame	22-23
Haven Framed	24
Haven Side Panels	25
Wetroom Panels	26-34
Shower Trays	35-37
Bath Screens	38-45
Accessories	46-47

# **Liberty** Collections

### **Sliding Door** with Fluted Glass





#### Please note:

\* Liberty corner products are designed to be installed onto Roman standard trays and wet room floors. In the case of a tray installation; the tiles must not encroach the tray apron by more than 10mm.

The adjustment range stated is the min-max product size.







### Alcove Fitting

Size (mm)	Handing	Adjustment (mm)	Aperture (mm)	Code	RRP (ex VAT)	RRP (inc VAT)
1200	Left Hand	1166 - 1194	499	KT1D12FL	£1,833.74	£2,200.49
1200	Right Hand	1166 - 1194	499	KT1D12FR	£1,833.74	£2,200.49

### **Corner Fitting**

Size (mm)	Handing	Adjustment (mm)	Aperture (mm)	Door Code	Side Panel Code	RRP (ex VAT)	RRP (inc VAT)
1200 x 800	Left Hand	1173 - 1187 & 773 - 787	499	KT1D12FLC	KTR1C8FL	£2,924.39	£3,509.27
1200 x 800	Right Hand	1173 - 1187 & 773 - 787	499	KT1D12FRC	KTR1C8FR	£2,924.39	£3,509.27
1200 x 900	Left Hand	1173 - 1187 & 873 - 887	499	KT1D12FLC	KTR1C9FL	£2,988.81	£3,586.57
1200 x 900	Right Hand	1173 - 1187 & 873 - 887	499	KT1D12FRC	KTR1C9FR	£2988.81	£3,586.57

### Colour options for hardware











Polished Chrome add S to codes

Matt Black add B to codes

Brushed Brass add BR to codes

Polished Nickel add PN to codes

Brushed Nickel add N to codes

## **Sliding Door** with Clear Glass for Alcove Fitting

TOTAL HEIGHT



GLASS THICKNESS	(OF)	GLASS THICKNESS
8 Millimetres	(01)	10 Millimetres





#### 8mm Glass

Size (mm)	Adjustment (mm)	Aperture (mm)	Code*	RRP (ex VAT)	RRP (inc VAT)
1200	1166 - 1194	499	KT1D12L	£1,164.78	£1,397.74
1400	1366 - 1394	599	KT1D14L	£1,274.79	£1,529.75
1500	1466 - 1494	649	KT1D15L	£1,330.43	£1,596.52
1700	1666 - 1694	749	KT1D17L	£1,441.72	£1,730.06

### 10mm Glass

Size (mm)	Adjustment (mm)	Aperture (mm)	Code*	RRP (ex VAT)	RRP (inc VAT)
1200	1166 - 1194	499	TT1D12L	£1,304.54	£1,565.45
1400	1366 - 1394	599	TT1D14L	£1,427.75	£1,713.30
1500	1466 - 1494	649	TT1D15L	£1,490.07	£1,788.08
1700	1666 - 1694	749	TT1D17L	£1,614.74	£1,937.68

<sup>\*</sup>Please note: Handing must be specified for the correct codes to be ordered, change L or R after code, Left as L, Right as R, then add your preferred colour letter to codes. eg KT1D12LS to KT1D12RS.











Polished Chrome Matt Black add S to codes add B to codes

Brushed Brass Polished Nickel add BR to codes add PN to codes

Brushed Nickel add N to codes

## Sliding Door with Clear Glass for Corner Fitting





The adjustment range stated is the min-max product size.



### 8mm Glass

Size (mm)	Adjustment (mm)	Aperture (mm)	Door Code*	Side Panel Code	RRP (ex VAT)	RRP (inc VAT)
1200×800	1173 - 1187 & 773 - 787	499	KT1D12LC	KTR1C8	£1,766.58	£2,119.89
1200 x 900	1173 - 1187 & 873 - 887	499	KT1D12LC	KTR1C9	£1,805.41	£2,166.49
1400 x 800	1373 - 1387 & 773 - 787	599	KT1D14LC	KTR1C8	£1,876.59	£2,251.91
1400 x 900	1373 - 1387 & 873 - 887	599	KT1D14LC	KTR1C9	£1,915.42	£2,298.50
1500 x 800	1473 - 1487 & 773 - 787	649	KT1D15LC	KTR1C8	£1,932.23	£2,318.67
1500 x 900	1473 - 1487 & 873 - 887	649	KT1D15LC	KTR1C9	£1,971.05	£2,365.27
1700 x 800	1673 - 1687 & 773 - 787	749	KT1D17LC	KTR1C8	£2,043.52	£2,452.22
1700 x 900	1673 - 1687 & 873 - 887	749	KT1D17LC	KTR1C9	£2,082.35	£2,498.81

### 10mm Glass

Size (mm)	Adjustment (mm)	Aperture (mm)	Door Code*	Side Panel Code	RRP (ex VAT)	RRP (inc VAT)
1200×800	1173 - 1187 & 773 - 787	499	TT1D12LC	TTR1C8	£1,978.55	£2,374.25
1200 x 900	1173 - 1187 & 873 - 887	499	TT1D12LC	TTR1C9	£2,022.03	£2,426.43
1400 x 800	1373 - 1387 & 773 - 787	599	TT1D14LC	TTR1C8	£2,101.75	£2,522.11
1400 x 900	1373 - 1387 & 873 - 887	599	TT1D14LC	TTR1C9	£2,145.24	£2,574.28
1500 x 800	1473 - 1487 & 773 - 787	649	TT1D15LC	TTR1C8	£2,164.07	£2,596.89
1500 x 900	1473 - 1487 & 873 - 887	649	TT1D15LC	TTR1C9	£2,207.56	£2,649.07
1700 x 800	1673 - 1687 & 773 - 787	749	TT1D17LC	TTR1C8	£2,288.74	£2,746.49
1700 x 900	1673 - 1687 & 873 - 887	749	TT1D17LC	TTR1C9	£2,332.23	£2,798.67

<sup>\*</sup>Please note: Handing must be specified for the correct codes to be ordered, change L or R after code, Left as L, Right as R, then add your preferred colour letter to codes. eg KT1D12LCS to KT1D12RCS

### Colour options for hardware













Polished Chrome add S to codes


Matt Black

Polished Nickel

Brushed Nickel

## **Neo Angle Enclosure**











Size (mm)	Handing	Adjustment	Door Code	Neo-Panels Code	RRP (ex VAT)	RRP (inc VAT)
900 x 900	Left Hand	860 - 875	DXPDB	DXP9PAL	£1,951.94	£2,342.33
900 x 900	Right Hand	860 - 875	DXPDB	DXP9PAR	£1,951.94	£2,342.33
1200 x 900	Left Hand	1160 - 1175 & 860 - 875	DXPDB	DXP129PAL	£2,168.82	£2,602.58
1200 x 900	Right Hand	1160 - 1175 & 860 - 875	DXPDB	DXP129PAR	£2,168.82	£2,602.58

 $\textbf{Please note:} \ Door \ aperture/projection \ is \ 660mm-enclosure \ size \ required \ is \ achieved \ by \ size \ of \ Neo \ Panels \ (this \ is \ reflected)$ in Order Codes).



Polished Chrome

<sup>\*</sup> Liberty corner products are designed to be installed onto Roman standard trays and wet room floors. In the case of a tray installation; the tiles must not encroach the tray apron by more than 10mm.

## **Hinged Door**

TOTAL HEIGHT





8



10





### 8mm Corner Fitting - outward opening only

Description	Size (mm)	Adjustment (mm)	Aperture (mm)	Code	RRP (ex VAT)	RRP (inc VAT)
Hinged Door for Corner	760	_	700	KL7613C	£731.09	£877.30
Hinged Door for Corner	800	_	740	KL813C	£742.95	£891.53
Hinged Door for Corner	900	_	840	KL913C	£754.86	£905.83
Hinged Door for Corner	1000	_	940	KL1013C	£766.73	£920.08
Side Panel	760	733 - 747	_	KR7613	£731.09	£877.30
Side Panel	800	773 - 787	_	KR813	£742.95	£891.53
Side Panel	900	873 - 887	_	KR913	£754.86	£905.83
Side Panel	1000	973 - 987	_	KR1013	£766.73	£920.08

### 10mm Corner Fitting - outward opening only

Hinged Door for Corner	760	_	700	TL7613C	£771.69	£926.03
Hinged Door for Corner	800	_	740	TL813C	£784.23	£941.07
Hinged Door for Corner	900	_	840	TL913C	£796.79	£956.15
Hinged Door for Corner	1000	_	940	TL1013C	£809.34	£971.21
Side Panel	760	733 - 747	_	TR7613	£771.69	£926.03
Side Panel	800	773 - 787	_	TR813	£784.23	£941.07
Side Panel	900	873 - 887	_	TR913	£796.79	£956.15
Side Panel	1000	973 - 987	_	TR1013	£809.34	£971.21

\* Liberty corner products are designed to be installed onto Roman standard trays and wet room floors. In the case of a tray installation; the tiles must not encroach the tray apron by more than 10mm.

The adjustment range stated is the min-max product size.

\*\* Lead time of 3-4 weeks.



\* Lead time of 3-4 weeks.

### 8mm Alcove Fitting - outward opening only

Description	Size (mm)	Adjustment (mm)	Aperture (mm)	Code	RRP (ex VAT)	RRP (inc VAT)
Hinged Door for Alcove	760	735 - 745	680	KL7613	£903.02	£1,083.62
Hinged Door for Alcove	800	775 - 785	720	KL813	£911.90	£1,094.28
Hinged Door for Alcove	900	875 - 885	820	KL913	£921.43	£1,105.72
Hinged Door for Alcove	1000	975 - 985	920	KL1013	£930.55	£1,116.66

### 10mm Alcove Fitting - outward opening only

Hinged Door for Alcove	760	735 - 745	680	TL7613	£981.56	£1,177.87
Hinged Door for Alcove	800	775 - 785	720	TL813	£991.57	£1,189.88
Hinged Door for Alcove	900	875 - 885	820	TL913	£1,001.56	£1,201.87
Hinged Door for Alcove	1000	975 - 985	920	TL1013	£1,011.46	£1,213.75











Polished Chrome Matt Black add S to codes add B to codes

Brushed Brass add BR to codes

Polished Nickel add PN to codes

Brushed Nickel add N to codes

## **Hinged Door** with In-line Panel

TOTAL HEIGHT  $2000 \, \text{mm}$ 



\* Liberty corner products are designed to be installed onto Roman standard trays and wet room floors. In the case of a tray installation; the tiles must not encroach the tray apron by more than 15mm.

The adjustment range stated is the min-max product size.  $\,$ 











### 8mm Corner Fitting

Size (mm)	Adjustment Side Panel (mm)	Aperture (mm)	Door Code	In-line Panel Code	Side Panel Code	RRP (ex VAT)	RRP (inc VAT)
1000 x 800	763 - 777	630	KL1HDR13	KL1HR1013	KHR813	£1,723.66	£2,068.39
1000 x 900	863 - 877	630	KL1HDR13	KL1HR1013	KHR913	£1,783.11	£2,139.73
1200×800	763 - 777	630	KL1HDR13	KL1HR1213	KHR813	£1,901.97	£2,282.36
1200 x 900	863 - 877	630	KL1HDR13	KL1HR1213	KHR913	£1,961.42	£2,353.70
1400 x 800	763 - 777	630	KL1HDR13	KL1HR1413	KHR813	£1,961.42	£2,353.71
1400 x 900	863 - 877	630	KL1HDR13	KL1HR1413	KHR913	£2,020.87	£2,425.04
1600 x 800	763 - 777	630	KL1HDR13	KL1HR1613	KHR813	£2,139.72	£2,567.67

### 10mm Corner Fitting

1000 x 800	763 - 777	630	TL1HDR13	TL1HR1013	THR813	£1,819.46	£2,183.35
1000 x 900	863 - 877	630	TL1HDR13	TL1HR1013	THR913	£1,882.18	£2,258.62
1200×800	763 - 777	630	TL1HDR13	TL1HR1213	THR813	£2,007.67	£2,409.21
1200 x 900	863 - 877	630	TL1HDR13	TL1HR1213	THR913	£2,070.40	£2,484.48
1400 x 800	763 - 777	630	TL1HDR13	TL1HR1413	THR813	£2,070.41	£2,484.49
1400 x 900	863 - 877	630	TL1HDR13	TL1HR1413	THR913	£2,133.14	£2,559.76
1600 x 800	763 - 777	630	TL1HDR13	TL1HR1613	THR813	£2,258.63	£2,710.36



### 8mm Alcove Fitting

Size (mm)	Adjustment (mm)	Aperture (mm)	Door Code	In-line Panel Code	RRP (ex VAT)	RRP (inc VAT)
760	733 - 747	495	KL1HD213	KL1H7613	£1,100.25	£1,320.31
800	773 - 787	495	KL1HD213	KL1H813	£1,111.48	£1,333.77
900	873 - 887	635	KL1HD13	KL1H913	£1,122.71	£1,347.25
1000	973 - 987	635	KL1HD13	KL1H1013	£1,234.98	£1,481.98
1200	1173 - 1187	635	KL1HD13	KL1H1213	£1,347.25	£1,616.70
1400	1373 - 1387	635	KL1HD13	KL1H1413	£1,459.52	£1,751.42
1600	1573 - 1587	635	KL1HD13	KL1H1613	£1,571.78	£1,886.13

### 10mm Alcove Fitting

760	733 - 747	495	TL1HD213	TL1H7613	£1,194.66	£1,433.59
800	773 - 787	495	TL1HD213	TL1H813	£1,254.77	£1,505.73
900	873 - 887	635	TL1HD13	TL1H913	£1,314.90	£1,577.88
1000	973 - 987	635	TL1HD13	TL1H1013	£1,380.26	£1,656.32
1200	1173 - 1187	635	TL1HD13	TL1H1213	£1,505.74	£1,806.89
1400	1373 - 1387	635	TL1HD13	TL1H1413	£1,631.22	£1,957.46
1600	1573 - 1587	635	TL1HD13	TL1H1613	£1,756.70	£2,108.04

### Colour options for hardware



Polished Chrome

add S to codes





Matt Black

add B to codes







Polished Nickel add PN to codes

Brushed Nickel add N to codes

### Hinged Door with In-line Panel and Fluted Glass



\* Liberty corner products are designed to be installed onto Roman standard trays and wet room floors. In the case of a tray installation; the tiles must not encroach the tray apron by more than 15mm.

The adjustment range stated is the min-max product size.







### Alcove Fitting

Size (mm)	Adjustment (mm)	Aperture (mm)	Door Code*	In-line Panel Code*	RRP (ex VAT)	RRP (inc VAT)
1200	1173 - 1187	635	KL1HDF	KL1H12F	£2,115.05	£2,538.05
1400	1373 - 1387	635	KL1HDF	KL1H14F	£2,294.96	£2,753.96
1600	1573 - 1587	635	KL1HDF	KL1H16F	£2,471.48	£2,965.78

### Corner Fitting

Size (mm)	Adjustment (mm)	Aperture (mm)	Door Code*	In-line Panel Code*	Side Panel Code*	RRP (ex VAT)	RRP (inc VAT)
1200 x 800	763 - 777	630	KL1HDRF	KL1HR12F	KHR8F	£3,148.10	£3,777.72
1200 x 900	863 - 877	630	KL1HDRF	KL1HR12F	KHR9F	£3,248.71	£3,898.45
1400 x 800	763 - 777	630	KL1HDRF	KL1HR14F	KHR8F	£3,246.51	£3,895.81
1400 x 900	863 - 877	630	KL1HDRF	KL1HR14F	KHR9F	£3,347.12	£4,016.54
1600×800	763 - 777	630	KL1HDRF	KL1HR16F	KHR8F	£3,541.63	£4,249.95
1600 x 900	863 - 877	630	KL1HDRF	KL1HR16F	KHR9F	£3,642.24	£4,370.68

\*Please note: Handing must be specified for the correct codes to be ordered, add L or R after Door, In-line and Side Panel code, Left as L, Right as R. Then add your preferred colour letter to codes.

### Colour options for hardware







Matt Black add B to codes



Brushed Brass add BR to codes



Polished Nickel add PN to codes



Brushed Nickel add N to codes

## Black Grid Hinged Door with In-line Panel





\* Liberty corner products are designed to be installed onto Roman standard trays and wet room floors. In the case of a tray installation; the tiles must not encroach the tray apron by more than 10mm.

The adjustment range stated is the min-max product size.







### Corner Fitting

Size (mm)	Adjustment (mm)	Aperture (mm)	Door Code*	In-line Panel Code*	Side Panel Code*	RRP (ex VAT)	RRP (inc VAT)
1000×800	773 - 787	630	TL1HDRBGB	TL1HR10BGB	THR8BGB	£2,164.54	£2,597.44
1000 x 900	873 - 887	630	TL1HDRBGB	TL1HR10BGB	THR9BGB	£2,239.17	£2,687.01
1200 x 800	773 - 787	630	TL1HDRBGB	TL1HR12BGB	THR8BGB	£2,388.44	£2,866.13
1200 x 900	873 - 887	630	TL1HDRBGB	TL1HR12BGB	THR9BGB	£2,463.08	£2,955.69
1400 x 800	773 - 787	630	TL1HDRBGB	TL1HR14BGB	THR8BGB	£2,463.08	£2,955.70
1400 x 900	873 - 887	630	TL1HDRBGB	TL1HR14BGB	THR9BGB	£2,537.72	£3,045.27
1600 x 800	773 - 787	630	TL1HDRBGB	TL1HR16BGB	THR8BGB	£2,687.00	£3,224.39
1600 x 900	873 - 887	630	TL1HDRBGB	TL1HR16BGB	THR9BGB	£2,761.63	£3,313.96

### Alcove Fitting

Size (mm)	Adjustment (mm)	Aperture (mm)	Door Code*	In-line Panel Code*	RRP ( ex VAT)	RRP (inc VAT)
760	733 - 747	495	TL1HD2BGB	TL1H76BGB	£1,421.22	£1,705.46
800	773 - 787	495	TL1HD2BGB	TL1H8BGB	£1,492.74	£1,791.29
900	873 - 887	635	TL1HDBGB	TL1H9BGB	£1,564.27	£1,877.13
1200	1173 - 1187	635	TL1HDBGB	TL1H12BGB	£1,791.31	£2,149.57

\*Please note: Handing must be specified for the correct codes to be ordered, add L or R after Door, In-line and Side Panel code, Left as L, Right as R.

## Hinged Door with Hinged In-line Panel

TOTAL HEIGHT



\* Liberty corner products are designed to be installed onto Roman standard trays and wet room floors. In the case of a tray installation; the tiles must not encroach the tray apron by more than 10mm.

The adjustment range stated is the min-max product size.



### 8mm Corner Fitting - outward opening only

Size (mm)	Adjustment Door and In-Line Panel (mm)		Aperture (mm)	Door Code	In-line Panel Code	Side Panel Code	RRP (ex VAT)	RRP (inc VAT)
1000×760	973-987	733-747	740	KL2HDR13	KL2HR1013	K1R7613	£1,735.85	£2,083.02
1000×800	973 - 987	773-787	740	KL2HDR13	KL2HR1013	K1R813	£1,795.30	£2,154.36
1000×900	973 - 987	873-887	740	KL2HDR13	KL2HR1013	K1R913	£1,854.72	£2,225.66
1000 x 1000	973 - 987	973 - 987	740	KL2HDR13	KL2HR1013	K1R1013	£1,973.62	£2,368.35
1200×760	1173 - 1187	733-747	740	KL2HDR13	KL2HR1213	K1R7613	£1,925.76	£2,310.91
1200×800	1173 - 1187	773-787	740	KL2HDR13	KL2HR1213	K1R813	£1,985.21	£2,382.25
1200 x 900	1173 - 1187	873-887	740	KL2HDR13	KL2HR1213	K1R913	£2,044.63	£2,453.56
1200 x 1000	1173 - 1187	973-987	740	KL2HDR13	KL2HR1213	K1R1013	£2,163.53	£2,596.24

### 10mm Corner Fitting - outward opening only

1000×760	973-987	733 - 747	740	TL2HDR13	TL2HR1013	T1R7613	£1,832.26	£2,198.72
1000×800	973-987	773-787	740	TL2HDR13	TL2HR1013	T1R813	£1,895.02	£2,274.02
1000×900	973-987	873-887	740	TL2HDR13	TL2HR1013	T1R913	£1,957.75	£2,349.30
1000 x 1000	973-987	973 - 987	740	TL2HDR13	TL2HR1013	T1R1013	£2,083.25	£2,499.90
1200×760	1173 - 1187	733-747	740	TL2HDR13	TL2HR1213	T1R7613	£2,032.74	£2,439.29
1200×800	1173-1187	773-787	740	TL2HDR13	TL2HR1213	T1R813	£2,095.49	£2,514.59
1200 x 900	1173-1187	873-887	740	TL2HDR13	TL2HR1213	T1R913	£2,158.23	£2,589.87
1200 x 1000	1173-1187	973-987	740	TL2HDR13	TL2HR1213	T1R1013	£2,283.72	£2,740.47



### 8mm Alcove Fitting - inward or outward opening

Size (mm)	Adjustment (mm)	Aperture (mm)	Door Code	In-line Panel Code	RRP (ex VAT)	RRP (inc VAT)
1000	973 - 987	700	KL2HD13	KL2H1013	£1,322.63	£1,587.16
1200	1173 - 1187	700	KL2HD13	KL2H1213	£1,434.94	£1,721.93

### 10mm Alcove Fitting - inward or outward opening

1000	973 - 987	700	TL2HD13	TL2H1013	£1,470.13	£1,764.15
1200	1173 - 1187	700	TL2HD13	TL2H1213	£1,603.78	£1,924.54







Matt Black add B to codes



Brushed Brass add BR to codes



Polished Nickel add PN to codes



Brushed Nickel add N to codes

## **Hinged Door** with Two in-line Panels

TOTAL HEIGHT 2000 mm



#### Please note:

The adjustment range stated is the min-max product size.









### 8mm Corner Fitting

Size (mm)	Adjustment Door and In-Line Panel (mm)		Aperture (mm)	Door Code	In-line Panel Code	Side Panel Code	RRP (ex VAT)	RRP (inc VAT)
1200 x 800	1163 - 1177	763-777	620	KLHDR13	KLHR1213	KHR813	£1,984.51	£2,381.42
1200 x 900	1163 - 1177	863-877	620	KLHDR13	KLHR1213	KHR913	£2,043.96	£2,452.75
1400 x 800	1363 - 1377	763-777	620	KLHDR13	KLHR1413	KHR813	£2,047.87	£2,457.44
1400 x 900	1363 - 1377	863-877	620	KLHDR13	KLHR1413	KHR913	£2,107.31	£2,528.78
1600×800	1563-1577	763-777	620	KLHDR13	KLHR1613	KHR813	£2,237.78	£2,685.34
1600 x 900	1563-1577	863-877	620	KLHDR13	KLHR1613	KHR913	£2,297.23	£2,756.67

### 10mm Corner Fitting

1200×800	1163 - 1177	763-777	620	TLHDR13	TLHR1213	THR813	£2,094.79	£2,513.75
1200 x 900	1163 - 1177	863-877	620	TLHDR13	TLHR1213	THR913	£2,157.52	£2,589.03
1400×800	1363 - 1377	763-777	620	TLHDR13	TLHR1413	THR813	£2,161.65	£2,593.99
1400 x 900	1363 - 1377	863-877	620	TLHDR13	TLHR1413	THR913	£2,224.38	£2,669.26
1600 x 800	1563-1577	763-777	620	TLHDR13	TLHR1613	THR813	£2,362.12	£2,834.54
1600 x 900	1563-1577	863-877	620	TLHDR13	TLHR1613	THR913	£2,424.85	£2,909.82



### 8mm Alcove Fitting

Size (mm)	Adjustment (mm)	Aperture (mm)	Door Code	In-line Panel Code	RRP (ex VAT)	RRP (inc VAT)
1200	1166 - 1194	635	KLHD13	KLH1213	£1,434.94	£1,721.93
1400	1366 - 1394	635	KLHD13	KLH1413	£1,554.55	£1,865.46
1600	1566 - 1594	635	KLHD13	KLH1613	£1,674.11	£2,008.94

### 10mm Alcove Fitting

Size (mm)	Adjustment	Aperture (mm)	Door Code	In-line Panel Code	RRP (ex VAT)	RRP (inc VAT)
1200	1166 - 1194	635	TLHD13	TLH1213	£1,603.78	£1,924.53
1400	1366 - 1394	635	TLHD13	TLH1413	£1,737.43	£2,084.92
1600	1566 - 1594	635	TLHD13	TLH1613	£1,871.07	£2,245.29

### Colour options for hardware







Matt Black

add B to codes









Brushed Nickel

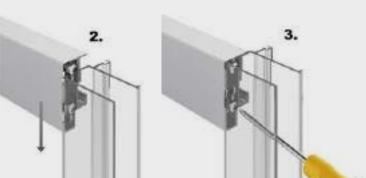
<sup>\*</sup> Liberty corner products are designed to be installed onto Roman standard trays and wet room floors. In the case of a tray installation; the tiles must not encroach the tray apron by more than 15mm.



# **FastFix Assembly**

## Included on Roman Sliding Door Enclosures

The FastFix Assembly system is designed so that the final mainframe installation is a 'slot and tighten' exercise, which can be done literally in seconds. Consequently, the main profiles effortlessly link together as the structure is assembled onsite. As much of the process as possible is now preassembled in the Roman factory to ensure that the final installation in the bathroom is simple, quick and easy.









## **Sliding Door**











## TOTAL HEIGHT

### Alcove Fitting

Size (mm)	Adjustment (mm)	Aperture (mm)	Door Code	RRP (ex VAT)	RRP (inc VAT)
1200	1150 - 1190	470	N2T1213	£1,022.26	£1,226.72
1400	1350 - 1390	570	N2T1413	£1,054.09	£1,264.90
1500	1450 - 1490	620	N2T1513	£1,063.96	£1,276.76
1700	1650 - 1690	720	N2T1713	£1,085.18	£1,302.22

### Corner Fitting

Size (mm)	Adjustment Door (mm)	Adjustment Side Panel (mm)	Aperture (mm)	Door Code	Side Panel Code	RRP (ex VAT)	RRP (inc VAT)
1200 x 800	1170 - 1190	755 - 775	470	N2T1213	N2GL813	£1,497.38	£1,796.85
1200 x 900	1170 - 1190	855 - 875	470	N2T1213	N2GL913	£1,536.54	£1,843.84
1400 x 800	1370 - 1390	755 - 775	570	N2T1413	N2GL813	£1,529.20	£1,835.04
1400 x 900	1370 - 1390	855 - 875	570	N2T1413	N2GL913	£1,568.36	£1,882.03
1500 x 800	1470 - 1490	755 - 775	620	N2T1513	N2GL813	£1,539.08	£1,846.89
1500 x 900	1470 - 1490	855 - 875	620	N2T1513	N2GL913	£1,578.24	£1,893.88
1700 x 800	1670 - 1690	755 - 775	720	N2T1713	N2GL813	£1,560.30	£1,872.35
1700 x 900	1670 - 1690	855 - 875	720	N2T1713	N2GL913	£1,599.46	£1,919.35

Description	Height (mm)	Adds Extra	Code*	RRP (ex VAT)	RRP (inc VAT)
Extension Profile	1950	35	VZEX2	£95.43	£114.51

<sup>\*</sup>Please note: Only used for Polished Chrome and Matt Black.

### Colour options for hardware



add S to codes





Matt Black add B to codes

Brushed Brass add BBR to codes

## **Curved Quadrant Door**















Size (mm)	Adjustment (mm)	Aperture (mm)	Code	RRP (ex VAT)	RRP (inc VAT)
900 x 900	855 - 875	430	N2SQ913	£1,280.64	£1,536.77
800 x 900	755 - 775 & 855 - 875	430	N2SQ8913	£1,280.64	£1,536.77
800 x 1000	755 - 775 & 955 - 975	430	N2SQ81013	£1,487.39	£1,784.86
800 x 1200	755 - 775 & 1155 - 1175	430	N2SQ81213	£1,551.02	£1,861.23
900 x 1200	855 - 875 & 1155 - 1175	430	N2SQ91213	£1,614.64	£1,937.56

### Colour options for hardware







Polished Chrome

Matt Black

Brushed Brass

## **Hinged Door** with In-line Panel













### Corner Fitting

Size (mm)	Adjustment (mm)  Door and In-Line Panel	Adjustment Side Panel (mm)	Aperture (mm)	Door Code	In-line Panel Code	Side Panel Code	RRP (ex VAT)	RRP (inc VAT)
1000 x 800	955 - 975	755 - 775	610	NL2HDR13	NL2HR1013	N2R813	£1,674.73	£2,009.67
1000 x 900	955 - 975	855 - 875	610	NL2HDR13	NL2HR1013	N2R913	£1,713.89	£2,056.67
1200 x 800	1155 - 1175	755 - 775	610	NL2HDR13	NL2HR1213	N2R813	£1,743.45	£2,092.13
1200 x 900	1155 - 1175	855 - 875	610	NL2HDR13	NL2HR1213	N2R913	£1,782.61	£2,139.13

### Alcove Fitting

Size (mm)	Adjustment (mm)	Aperture (mm)	Door Code	In-line Panel Code	RRP (ex VAT)	RRP (inc VAT)
1000	950 - 990	610	NL2HD13	NL2H1013	£1,199.62	£1,439.54
1200	1150 - 1190	610	NL2HD13	NL2H1213	£1,268.33	£1,522.00







Polished Chrome

Matt Black add B to codes

Brushed Brass

## **Hinged Door** with Two In-line Panels

TOTAL HEIGHT 1950 mm



Please note:









### Alcove Fitting

Size (mm)	Adjustment (mm)	Aperture (mm)	Door Code	In-line Panel Code	RRP (ex VAT)	RRP (inc VAT)
1200	1150 - 1190	630	NLHD13	NLH1213	£1,408.00	£1,689.60
1400	1350 - 1390	630	NLHD13	NLH1413	£1,474.00	£1,768.80
1600	1550 - 1590	630	NLHD13	NLH1613	£1,540.00	£1,848.00

### Corner Fitting

Size (mm)	Adjustment (mm) Door and In-Line Panel	Adjustment Side Panel (mm)	Aperture (mm)	Door Code	In-line Panel Code	Side Panel Code	RRP (ex VAT)	RRP (inc VAT)
1200 x 800	1155 - 1175	755 - 775	630	NLHDR13	NLHR1213	N3R813	£1,883.12	£2,259.74
1200 x 900	1155 - 1175	855 - 875	630	NLHDR13	NLHR1213	N3R913	£1,922.28	£2,306.73
1400 x 800	1355 - 1375	755 - 775	630	NLHDR13	NLHR1413	N3R813	£1,949.12	£2,338.94
1400 x 900	1355 - 1375	855 - 875	630	NLHDR13	NLHR1413	N3R913	£1,988.28	£2,385.93
1600 x 800	1555 - 1575	755 - 775	630	NLHDR13	NLHR1613	N3R813	£2,015.12	£2,418.14
1600 x 900	1555 - 1575	855 - 875	630	NLHDR13	NLHR1613	N3R913	£2,054.28	£2,465.13

Based on perception only - on the 1600mm corner units it may be necessary to install the bracing bar on the in-line panel (door closing side) back to wall to minimise panel movement.

### Colour options for hardware







Polished Chrome add S to codes

Matt Black add B to codes

Brushed Brass add BBR to codes

## **Pivot Door**













### **Corner Fitting**

Description	(mm)	(mm)	(mm)	Code	(ex VAT)	(inc VAT)
Door	760	715 - 735	630	N2F7613C	£734.15	£880.98
Door	800	755 - 775	670	N2F813C	£734.15	£880.98
Door	900	855 - 875	770	N2F913C	£791.37	£949.65
Side Panel	760	715 - 735	-	N2R7613	£475.11	£570.13
Side Panel	800	755 - 775	-	N2R813	£475.11	£570.13
Side Panel	900	855 - 875	-	N2R913	£514.27	£617.13

### Alcove Fitting

Size (mm)	Adjustment (mm)	Aperture (mm)	Code	RRP (ex VAT)	RRP (inc VAT)
760	710 - 750	600	N2F7613	£734.15	£880.98
800	750 - 790	640	N2F813	£734.15	£880.98
900	850 - 890	740	N2F913	£791.37	£949.65





Polished Chrome add S to codes

Matt Black add B to codes

<sup>\*</sup> Lead time of 3-4 weeks.

## **Pivot Door** with In-line panel

TOTAL HEIGHT 1967 mm











### Corner Fitting

Size (mm)	Adjustment (mm)  Door and In-Line Panel	Adjustment Side Panel (mm)	Aperture (mm)	Door Code	In-line Panel Code	Side Panel Code	RRP (ex VAT)	RRP (inc VAT)
1000×800	957 - 977	755 - 775	585	N2F1HDR13	N2HR1013	N2HR813	£1,565.67	£1,878.81
1000 x 900	957 - 977	855 - 875	585	N2F1HDR13	N2HR1013	N2HR913	£1,604.83	£1,925.80
1200×800	1157 - 1177	755 - 775	585	N2F1HDR13	N2HR1213	N2HR813	£1,628.13	£1,953.76
1200 x 900	1157 - 1177	855 - 875	585	N2F1HDR13	N2HR1213	N2HR913	£1,667.29	£2,000.75
1400 x 800	1357 - 1377	755 - 775	640	N2F2HDR13	N2HR1413	N2HR813	£1,691.77	£2,030.12
1400 x 900	1357 - 1377	855 - 875	640	N2F2HDR13	N2HR1413	N2HR913	£1,730.93	£2,077.11
1500×800	1457 - 1477	755 - 775	640	N2F2HDR13	N2HR1513	N2HR813	£1,755.38	£2,106.46
1500 x 900	1457 - 1477	855 - 875	640	N2F2HDR13	N2HR1513	N2HR913	£1,794.54	£2,153.45

### Alcove Fitting

Size (mm)	Adjustment (mm)	Aperture (mm)	Door Code	In-line Panel Code	RRP (ex VAT)	RRP (inc VAT)
1000	953 - 993	585	N2F1HD13	N2H1013	£1,090.56	£1,308.67
1200	1153 - 1193	585	N2F1HD13	N2H1213	£1,153.02	£1,383.62
1400	1353 - 1393	640	N2F2HD13	N2H1413	£1,216.66	£1,459.99
1500	1453 - 1493	640	N2F2HD13	N2H1513	£1,280.27	£1,536.32

### Colour options for hardware







Polished Chrome add S to codes

Matt Black add B to codes

## Walk-in Shower Enclosure Bath replacement















### **Panels**

Description	Fixed Panel (mm)	Adjustment (mm)	Aperture (mm)	Code	RRP (ex VAT)	RRP (inc VAT)
Curved Panel	1202	25	478	V8C13S	£800.00	£960.00
Curved Panel + 1 Side Panel	1202	25	456	V8CG13S	£1,150.00	£1,380.00
Curved Panel + Return Panel	1202	25	456	V8CGM13S	£1,150.00	£1,380.00
Curved Panel + 2 Side Panels	1202	25	456	V8CGR13S	£1,500.00	£1,800.00

### Trays

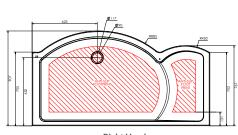
Width (mm)	Depth (mm)	Height (mm)	Handing	Code	RRP (ex VAT)	RRP (inc VAT)
1700	700	50	Left Hand	RCG177L	£554.18	£665.02
1700	700	50	Right Hand	RCG177R	£554.18	£665.02



Polished Chrome

Tray Colour Finish

White



Right Hand

## **Bi-Fold Door Frameless**

TOTAL HEIGHT 1967 mm











### Corner Fitting

Description	Size (mm)	Adjustment (mm)	Aperture (mm)	Code	RRP (ex VAT)	RRP (inc VAT)
Bi-Fold Door	760	715 - 735	620	N2V7613C	£899.98	£1,079.97
Bi-Fold Door	800	755 - 775	660	N2V813C	£899.98	£1,079.97
Bi-Fold Door	900	855 - 875	760	N2V913C	£966.92	£1,160.31
Bi-Fold Door	1000	955 - 975	860	N2V1013C	£1,033.88	£1,240.65
Side Panel*	760	715 - 735	-	N2R7613	£475.11	£570.13
Side Panel*	800	755 - 775	-	N2R813	£475.11	£570.13
Side Panel*	900	855 - 875	-	N2R913	£514.27	£617.13
Side Panel*	1000	955 - 975	-	N2R1013	£557.84	£669.41

 $<sup>^{*}</sup>$  Side Panel supplied with optional brace bar

### Alcove Fitting

Description	Size (mm)	Adjustment (mm)	Aperture (mm)	Code	RRP (ex VAT)	RRP (inc VAT)
Bi-Fold Door	760	710 - 750	590	N2V7613	£899.98	£1,079.97
Bi-Fold Door	800	750 - 790	630	N2V813	£899.98	£1,079.97
Bi-Fold Door	900	850 - 890	730	N2V913	£966.92	£1,160.31
Bi-Fold Door	1000	950 - 990	830	N2V1013	£1,033.88	£1,240.65

### Colour options for hardware





Polished Chrome add S to codes

Matt Black add B to codes

## **Bi-Fold Door Framed**





Colour options for hardware





Polished Chrome Matt Black add S to codes

GLASS 6 Millimatros









### Corner Fitting

Description	Size (mm)	Adjustment (fmm)	Aperture (mm)	Code	RRP (ex VAT)	RRP (inc VAT)
Bi-Fold Door	760	730-750	400	N3V7613	£899.98	£1,079.97
Bi-Fold Door	800	770-790	440	N3V813	£899.98	£1,079.97
Bi-Fold Door	900	870-890	540	N3V913	£966.92	£1,160.31
Bi-Fold Door	1000	970-990	640	N3V1013	£1,033.88	£1,240.65
Bi-Fold Door	1200	1170-1190	840	N3V1213	£1,167.88	£1,401.45
Side Panel	800	755-775	-	N2GL813	£475.11	£570.13
Side Panel	900	855-875	-	N2GL913	£514.27	£617.13

### Alcove Fitting

Description	Size (mm)	Adjustment (mm)	Aperture (mm)	Code	RRP (ex VAT)	RRP (inc VAT)
Bi-Fold Door	760	710-750	400	N3V7613	£899.98	£1,079.97
Bi-Fold Door	800	750-790	440	N3V813	£899.98	£1,079.97
Bi-Fold Door	900	850-890	540	N3V913	£966.92	£1,160.31
Bi-Fold Door	1000	950-990	640	N3V1013	£1,033.88	£1,240.65
Bi-Fold Door	1200	1150-1190	840	N3V1213	£1,167.88	£1,401.45

## **Embrace** Collections

## **Sliding Door**















### Corner or Alcove Fitting

Size (mm)	Adjustment (mm)	Aperture (mm)	Code	RRP (ex VAT)	RRP (inc VAT)	
1000	950 - 1000	350	ET1013S	£698.37	£838.04	
1100	1050 - 1100	400	ET1113S	£728.73	£874.47	
1200	1150 - 1200	450	ET1213S	£759.09	£910.91	
1400	1350 - 1400	550	ET1413S	£793.79	£952.55	
1700	1650 - 1700	700	ET1713S	£825.61	£990.73	

### Colour hardware



Polished Chrome

## **Pivot Door**















### Corner or Alcove Fitting

Size (mm)	Adjustment (mm)	Aperture (mm)	Code	RRP (ex VAT)	RRP (inc VAT)
760	715 - 760	455	EF7613S	£691.25	£829.50
800	755 - 800	495	EF13S	£691.25	£829.50
900	855 - 900	595	EF913S	£747.41	£896.89



Polished Chrome

### **Bi-Fold Door**















### Corner or Alcove Fitting

Size (mm)	Adjustment (mm)	Aperture (mm)	Code	RRP (ex VAT)	RRP (inc VAT)
760	715 - 760	470	EV7613S	£762.14	£914.56
800	755 - 800	510	EV13S	£762.14	£914.56
900	855 - 900	610	EV913S	£831.67	£998.00
1000	955 - 1000	710	EV1013S	£901.18	£1081.41
1200	1155 - 1200	910	EV1213S	£929.25	£1,115.10

### Colour hardware



Polished Chrome

## Side Panels, In-line Panels & Neo-angle Panels

TOTAL HEIGHT 1900 mm



Colour hardware



Polished Chrome

GLASS THICKNESS	GLASS	GLASS	TRUELIFE	REVERSIBI
6 Millimetres	8 Millimetres	ULTRA CARE PROMAN	LIFETIME GUARANTEE	

### 6mm Glass Thickness

Description	Size (mm)	Adjustment (mm)	Product Suitability Code	Code	RRP (ex VAT)	RRP (inc VAT)
Side Panel	700	660 - 685	EF/EV/ET	EGL713S	£406.44	£487.73
Side Panel	760	720 - 745	EF/EV/ET	EGL7613S	£406.44	£487.73
Side Panel	800	760 - 785	EF/EV/ET	EGL813S	£406.44	£487.73
Side Panel	900	860 - 885	EF/EV/ET	EGL913S	£442.21	£530.65
Side Panel	1000	960 - 985	EF/EV/ET	EGL1013S	£479.15	£574.98

### 8mm Glass Thickness

Description	Size (mm)	Adjustment (mm)	Product Suitability Code	Code	RRP (ex VAT)	RRP (inc VAT)
In-Line Panel	200	950 - 1000	EF76/EV76	EHL213S	£400.84	£481.01
In-Line Panel	300	1050 - 1100	EF76/EV76	EHL313S	£400.84	£481.01
In-Line Panel	400	1145 - 1195	EF/EV	EHL413S	£400.84	£481.01
In-Line Panel	800	1532 - 1582	EV9/EF9	EHL813S	£443.27	£531.92
Neo Panel Pack	900 x 900	17 each side	EV76/EF76	EP913S*	£662.83	£795.39
Neo Panel Pack	1200 x 900	17 each side	EV76/EF76	EP1213S*	£709.71	£851.65

<sup>\*</sup>For use with Bi-fold and Pivot Doors

 ${\it Please note that other configurations are available for In-Line Panels.}$ 

Contact Customer Services 01325 328033

### Extension profile

Description	Size (mm)	Adjustment (mm)	Product Suitability Code	Code	RRP (ex VAT)	RRP (inc VAT)
Extension profile	1900	35 (extra)	EF/EV/ET	EZEXS	£86.55	£103.86

## **Sliding Door**

TOTAL HEIGHT 1950 mm













Size (mm)	Aperture (mm)	Adjustment (mm) Alcove Fitting	Adjustment (mm) Side Panel	Code	RRP (ex VAT)	RRP (inc VAT)
1000	360	940 - 990	957 - 1007	H4S10CS	£691.54	£829.85
1100	410	1040 - 1090	1057 - 1107	H4S11CS	£718.65	£862.38
1200	460	1140 - 1190	1157 - 1207	H4S12CS	£745.72	£894.87
1400	560	1340 - 1390	1357 - 1407	H4S14CS	£772.95	£927.54
1500	610	1440 - 1490	1457 - 1507	H4S15CS	£781.97	£938.36
1700	710	1640 - 1690	1657 - 1707	H4S17CS	£855.20	£1,026.24

#### Colour hardware



Polished Chrome

### **Pivot Door**

TOTAL HEIGHT 1950 mm













Size (mm)	Aperture (mm)	Adjustment (mm) Alcove Fitting	Adjustment (mm) Side Panel	Code	RRP (ex VAT)	RRP (inc VAT)
760	465	700 - 750	717 - 767	H4P76CS	£625.72	£750.87
800	505	740 - 790	757 - 807	H4P8CS	£625.72	£750.87
900	605	840 - 890	857 - 907	H4P9CS	£675.26	£810.31
1000	705	940 - 990	957 - 1007	H4P10CS	£700.03	£840.04

### Colour hardware



Polished Chrome

### **Bi-Fold Door**

TOTAL HEIGHT 1950 mm













Size (mm)	Aperture (mm)	Adjustment (mm) Alcove Fitting	Adjustment (mm) Side Panel	Code	RRP (ex VAT)	RRP (inc VAT)
760	445	700 - 750	717 - 767	H4B76CS	£681.45	£817.74
800	485	740 - 790	757 - 807	H4B8CS	£681.45	£817.74
900	585	840 - 890	857 - 907	H4B9CS	£737.20	£884.64
1000	685	940 - 990	957 - 1007	H4B10CS	£799.20	£959.04
1200	885	1140 - 1190	1157 - 1207	H4B12CS	£824.00	£988.80



Polished Chrome

## **Level Access Sliding Door**

TOTAL HEIGHT 1950 mm





Size (mm)	Aperture (mm)	Adjustment (mm) Alcove Fitting	Adjustment (mm) Side Panel	Code*	RRP (ex VAT)	RRP (inc VAT)
1000	360	940 - 990	957 - 1007	H4LEL10CS	£765.54	£918.65
1100	410	1040 - 1090	1057 - 1107	H4LEL11CS	£792.62	£951.14
1200	460	1140 - 1190	1157 - 1207	H4LEL12CS	£819.75	£983.70
1400	560	1340 - 1390	1357 - 1407	H4LEL14CS	£846.86	£1,016.23
1500	610	1440 - 1490	1457 - 1507	H4LEL15CS	£855.91	£1,027.09
1700	710	1640 - 1690	1657 - 1707	H4LEL17CS	£934.22	£1,121.06

Colour hardware



Polished Chrome

## **One Door Quadrant**

TOTAL HEIGHT

1950 mm



CI	A C C
THIC	KNESS
HIIC	ALIALOO









Description	Size (mm)	Aperture (mm)	Adjustment	Code	RRP (ex VAT)	RRP (inc VAT)
One Door Quadrant	800 x 800	425	750 - 775	H4SQ8CS	£892.12	£1,070.55
One Door Quadrant	900 x 900	525	850 - 875	H4SQ9CS	£892.12	£1,070.55
One Door Offset Quadrant	800 x 900	425	750 - 775 & 850 - 875	H4SQ89CS	£993.11	£1,191.73
One Door Offset Quadrant	800 x 1000	425	750 - 775 & 950 - 975	H4SQ810CS	£1,192.31	£1,430.77
One Door Offset Quadrant	800 x 1200	425	750 - 775 & 1150 - 1175	H4SQ812CS	£1,248.43	£1,498.12
One Door Offset Quadrant	900 x 1200	525	850 - 875 & 1150 - 1175	H4SQ912CS	£1,304.52	£1,565.43

 $<sup>^* \</sup>textit{Must specify handing of tray -} For full \ \textit{list of tray sizes and options see page 36}. \textbf{N.B.} The smaller panel will always be on the short side of the tray sizes and options see page 36. \textbf{N.B.} The smaller panel will always be on the short side of the tray sizes and options see page 36. \textbf{N.B.} The smaller panel will always be on the short side of the tray sizes and options see page 36. \textbf{N.B.} The smaller panel will always be on the short side of the tray sizes and options see page 36. \textbf{N.B.} The smaller panel will always be on the short side of the tray sizes and options see page 36. \textbf{N.B.} The smaller panel will always be on the short side of the tray sizes and options see page 36. \textbf{N.B.} The smaller panel will always be on the short side of the tray sizes and options see page 36. \textbf{N.B.} The smaller panel will be short side of the tray sizes and options see page 36. \textbf{N.B.} The smaller panel will be short side of the tray sizes and options see page 36. \textbf{N.B.} The smaller panel will be short side of the tray sizes and options see page 36. \textbf{N.B.} The smaller panel will be short side of the tray size see page 36. \textbf{N.B.} The smaller panel will be short side of the tray size see page 36. \textbf{N.B.} The smaller panel will be short side of the tray size see page 36. \textbf{N.B.} The smaller panel will be short side of the tray size see page 36. \textbf{N.B.} The smaller panel will be short side of the tray size see page 36. \textbf{N.B.} The smaller panel will be short side of the tray size see page 36. \textbf{N.B.} The smaller panel will be short side of the tray size see page 36. \textbf{N.B.} The smaller panel will be short side of the tray size see page 36. \textbf{N.B.} The smaller panel will be short side of the tray size see page 36. \textbf{N.B.} The smaller panel will be short side of the tray size see page 36. \textbf{N.B.} The smaller panel will be short side of the tray size see page 36. \textbf{N.B.} The smaller panel will be short side of the tray size see page 36. \textbf{N.B.} The smaller panel will be short side of the tray size see page$ Colour hardware



Polished Chrome

## **Two Door Quadrant**

TOTAL HEIGHT 1950 mm













Description	Size (mm)	Aperture (mm)	Adjustment (mm)	Code	RRP (ex VAT)	RRP (inc VAT)
Two Door Quadrant	800 x 800	330	750 - 775	H4Q8CS	£793.02	£951.62
Two Door Quadrant	900 x 900	500	850 - 875	H4Q9CS	£793.02	£951.62
Two Door Offset Quadrant	800 x 900	420	750 - 775 & 850 - 875	H4Q89CS	£882.77	£1,059.32
Two Door Offset Quadrant	800 x 1000	420	750 - 775 & 950 - 975	H4Q810CS	£985.66	£1,182.79
Two Door Offset Quadrant	800 x 1200	420	750 - 775 & 1150 - 1175	H4Q812CS	£1,043.66	£1,252.39
Two Door Offset Quadrant	900 x 1200	510	850 - 875 & 1150 - 1175	H4Q912CS	£1,101.60	£1,321.92

<sup>\*</sup>Must specify handing of tray - For full list of tray sizes and options see page 36. N.B. The smaller panel will always be on the short side of the tray



# Haven6 Collections

## **Sliding Door**















Aperture (mm)	Adjustment (mm) Alcove Fitting	Adjustment (mm) Side Panel	Code	RRP (ex VAT)	RRP (inc VAT)
390	940 - 990	966 - 1016	H3S10CS	£456.93	£548.32
440	1040 - 1090	1066 - 1116	H3S11CS	£456.93	£548.32
490	1140 - 1190	1166 - 1216	H3S12CS	£478.70	£574.44
540	1240 - 1290	1266 - 1316	H3S13CS	£500.46	£600.56
590	1340 - 1390	1366 - 1416	H3S14CS	£522.20	£626.64
640	1440 - 1490	1466 - 1516	H3S15CS	£543.96	£652.75
690	1540 - 1590	1566 - 1616	H3S16CS	£587.49	£704.99
740	1640 - 1690	1666 - 1716	H3S17CS	£630.99	£757.19
	(mm) 390 440 490 540 590 640	(mm)         Alcove Fitting           390         940 - 990           440         1040 - 1090           490         1140 - 1190           540         1240 - 1290           590         1340 - 1390           640         1440 - 1490           690         1540 - 1590	(mm)         Alcove Fitting         Side Panel           390         940 - 990         966 - 1016           440         1040 - 1090         1066 - 1116           490         1140 - 1190         1166 - 1216           540         1240 - 1290         1266 - 1316           590         1340 - 1390         1366 - 1416           640         1440 - 1490         1466 - 1516           690         1540 - 1590         1566 - 1616	(mm)         Alcove Fitting         Side Panel           390         940 - 990         966 - 1016         H3S10CS           440         1040 - 1090         1066 - 1116         H3S11CS           490         1140 - 1190         1166 - 1216         H3S12CS           540         1240 - 1290         1266 - 1316         H3S13CS           590         1340 - 1390         1366 - 1416         H3S14CS           640         1440 - 1490         1466 - 1516         H3S15CS           690         1540 - 1590         1566 - 1616         H3S16CS	(mm)         Alcove Fitting         Side Panel         (ex VAT)           390         940 - 990         966 - 1016         H3S10CS         £456.93           440         1040 - 1090         1066 - 1116         H3S11CS         £456.93           490         1140 - 1190         1166 - 1216         H3S12CS         £478.70           540         1240 - 1290         1266 - 1316         H3S13CS         £500.46           590         1340 - 1390         1366 - 1416         H3S14CS         £522.20           640         1440 - 1490         1466 - 1516         H3S15CS         £543.96           690         1540 - 1590         1566 - 1616         H3S16CS         £587.49

### Colour hardware



Polished Chrome

## **Pivot Door**

TOTAL HEIGHT













Size (mm)	Aperture (mm)	Adjustment (mm) Alcove Fitting	Adjustment (mm) Side Panel	Code	RRP (ex VAT)	RRP (inc VAT)
700	400	640 - 690	666 - 716	H3P7CS	£391.64	£469.97
760	460	700 - 750	726 - 776	H3P76CS	£391.64	£469.97
800	500	740 - 790	766 - 816	H3P8CS	£391.64	£469.97
900	600	840 - 890	866 - 916	H3P9CS	£413.37	£496.05
1000	700	940 - 990	966 - 1016	H3P10CS	£430.21	£516.26

### Colour hardware



Polished Chrome

### **Bi-Fold Door**















Size (mm)	Aperture (mm)	Adjustment (mm) Alcove Fitting	Adjustment (mm) Side Panel	Code	RRP (ex VAT)	RRP (inc VAT)
760	435	700 - 750	730 - 780	H3B76CS	£435.17	£522.20
800	475	740 - 790	770 - 820	H3B8CS	£435.17	£522.20
900	575	840 - 890	870 - 920	H3B9CS	£456.93	£548.32
1000	675	940 - 990	970 - 1020	H3B10CS	£500.46	£600.56



Polished Chrome

## **Level Access Sliding Door**

TOTAL HEIGHT











Size (mm)	Aperture (mm)	Adjustment (mm) Alcove Fitting	Adjustment (mm) Side Panel	Code	RRP (ex VAT)	RRP (inc VAT)
1000	390	940 - 990	976 - 1017	H3LEL10CS	£537.86	£645.43
1100	440	1040 - 1090	1076 - 1117	H3LEL11CS	£537.86	£645.43
1200	490	1140 - 1190	1176 - 1217	H3LEL12CS	£559.63	£671.55
1400	590	1340 - 1390	1376 - 1417	H3LEL14CS	£603.12	£723.75
1500	640	1440 - 1490	1476 - 1517	H3LEL15CS	£611.99	£734.39
1700	740	1640 - 1690	1676 - 1717	H3LEL17CS	£711.95	£854.34

\*Please note: Handing must be specified for the correct codes to be ordered. The Code shows Left side, to order right side, please change the L to R. eg e.g H3LEL10CS to H3LER10CS

Colour hardware



Polished Chrome

## **One Door Quadrant**

TOTAL HEIGHT

1900 mm













Description	Size (mm)	Aperture (mm)	Adjustment (mm)	Code	RRP (ex VAT)	RRP (inc VAT)
One Door Quadrant	900 x 900	450	865 - 890	H3SQ9CS	£565.73	£678.87
One Door Quadrant	1000 x 1000	450	965 - 990	H3SQ10CS	£805.05	£966.05
One Door Offset Quadrant	900 x 800	450	865 - 890 & 765 - 790	H3SQ98CS*	£630.99	£757.19
One Door Offset Quadrant	1000×800	450	765 - 790 & 965 - 990	H3SQ810CS*	£718.02	£861.62
One Door Offset Quadrant	1200×800	450	765 - 790 & 1165 - 1190	H3SQ812CS*	£805.05	£966.05
One Door Offset Quadrant	1200 x 900	450	1165 - 1190 & 865 - 890	H3SQ129CS*	£805.05	£966.05

 $<sup>^* \</sup>textit{Must specify handing of tray -} For full \ list of tray sizes and options see page 36. \textit{N.B.} The smaller panel will always be on the short side of the tray size and options see page 36. \textit{N.B.} The smaller panel will always be on the short side of the tray size and options see page 36. \textit{N.B.} The smaller panel will always be on the short side of the tray size and options see page 36. \textit{N.B.} The smaller panel will always be on the short side of the tray size and options see page 36. \textit{N.B.} The smaller panel will always be on the short side of the tray size and options see page 36. \textit{N.B.} The smaller panel will always be on the short side of the tray size and options see page 36. \textit{N.B.} The smaller panel will always be on the short side of the tray size and options see page 36. \textit{N.B.} The smaller panel will always be on the short side of the tray size and options see page 36. \textit{N.B.} The smaller panel will always be on the short side of the tray size and options see page 36. \textit{N.B.} The smaller panel will always be on the short side of the tray size and options see page 36. \textit{N.B.} The smaller panel will be short side of the tray size and options see page 36. \textit{N.B.} The smaller panel will be short side of the tray size and options see page 36. \textit{N.B.} The smaller panel will be short side of the tray size and options see page 36. \textit{N.B.} The smaller panel will be short side of the tray size and options see page 36. \textit{N.B.} The smaller panel will be short side of the tray size and options see page 36. \textit{N.B.} The smaller panel will be short side of the tray size and options see page 36. \textit{N.B.} The smaller panel will be short side of the tray size and options see page 36. \textit{N.B.} The smaller panel will be short side of the tray size and options see page 36. \textit{N.B.} The smaller panel will be short side of the tray size and options see page 36. \textit{N.B.} The smaller panel will be short side of the tray size and side of the tray side of the tray size and side of the tray side of the tray side of the tray$ 

### Colour hardware



Polished Chrome

## Two Door Quadrant

TOTAL HEIGHT













Description	Size (mm)	Aperture (mm)	Adjustment	Code	RRP (ex VAT)	RRP (inc VAT)
Two Door Quadrant	800 x 800	380	765 - 790	H3Q8CS	£500.46	£600.56
Two Door Quadrant	900 x 900	510	865 - 890	H3Q9CS	£500.46	£600.56
Two Door Quadrant	1000 x 1000	510	965 - 990	H3Q10CS	£739.78	£887.74
Two Door Offset Quadrant	900 x 800	450	865 - 890 & 765 - 790	H3Q98CS*	£565.73	£678.87
Two Door Offset Quadrant	1000×800	450	765 - 790 & 965 - 990	H3Q810CS*	£652.75	£783.31
Two Door Offset Quadrant	1200 x 800	450	765 - 790 & 1165 - 1190	H3Q812CS*	£739.78	£887.74
Two Door Offset Quadrant	1200 x 900	520	1165 - 1190 & 865 - 890	H3Q129CS*	£739.78	£887.74

<sup>\*</sup>Must specify handing of tray - For full list of tray sizes and options see page 36. N.B. The smaller panel will always be on the short side of the tray Colour hardware



Polished Chrome

## **Corner Entry**















Description	Size (mm)	Aperture (mm)	Adjustment (mm)	Code	RRP (ex VAT)	RRP (inc VAT)
Corner Entry	700 x 700	330	665 - 690	H3C7CS	£543.96	£652.75
Corner Entry	760 x 760	375	725 - 750	H3C76CS	£543.96	£652.75
Corner Entry	800×800	400	765 - 790	H3C8CS	£543.96	£652.75
Corner Entry	900 x 900	470	865 - 890	H3C9CS	£652.75	£783.31
Corner Entry	1000 x 1000	545	965 - 990	H3C10CS	£696.25	£835.50
Offset Corner Entry	700 x 900	400	665 - 690 & 865 - 890	H3C79CS	£630.99	£757.19
Offset Corner Entry	760 x 900	425	725 - 750 & 865 - 890	H3C769CS	£630.99	£757.19
Offset Corner Entry	760 x 1000	460	725 - 750 & 965 - 990	H3C7610CS	£652.75	£783.31
Offset Corner Entry	800 x 900	435	765 - 790 & 865 - 890	H3C89CS	£630.99	£757.19
Offset Corner Entry	800 x 1000	510	765 - 790 & 965 - 990	H3C810CS	£652.75	£783.31
Offset Corner Entry	800 x 1200	545	765 - 790 & 1165 - 1190	H3C812CS	£696.25	£835.50

Colour hardware



Polished Chrome



## The Ultimate Bathroom Protector on Glass

All glass surfaces have a non smooth finish which attracts the build-up of particles. Ultra Care provides an invisible protective film which seamlessly seals the surface to ensure this build-up does not bond to the glass and the glass retains its optical clarity for lasting sparkle.



## Havenó Black Frame Collections

### **Bi-Fold Door**











TOTAL HEIGHT 1900 mm





Size

760

800

900

1000









Matt Black

# **Collections Havenó Black Frame**

# Sliding Door TOTAL HEIGHT 1900 mm













Size (mm)	Aperture (mm)	Adjustment (mm) Alcove Fitting	Adjustment (mm) Side Panel	Code	RRP (ex VAT)	RRP (inc VAT)
1000	390	940 - 990	966 - 1016	H3S10CB	£456.93	£548.32
1100	440	1040 - 1090	1066 - 1116	H3S11CB	£456.93	£548.32
1200	490	1140 - 1190	1166 - 1216	H3S12CB	£478.70	£574.44

#### Colour hardware



Matt Black

### **Pivot Door**













Size (mm)	Aperture (mm)	Adjustment (mm) Alcove Fitting	Adjustment (mm) Side Panel	Code	RRP (ex VAT)	RRP (inc VAT)
760	460	700 - 750	726 - 776	H3P76CB	£391.64	£469.97
800	500	740 - 790	766 - 816	Н3Р8СВ	£391.64	£469.97
900	600	840 - 890	866 - 916	Н3Р9СВ	£413.37	£496.05

### Colour hardware



Matt Black

## One Door Quadrant













Description	Size (mm)	Aperture (mm)	Adjustment	Code	RRP (ex VAT)	RRP (inc VAT)
One Door Quadrant	900 x 900	450	865 - 890	H3SQ9CB	£565.73	£678.87
One Door Offset Quadrant	1000 x 800	450	765 - 790 & 965 - 990	H3SQ810CB	£718.02	£861.62



Matt Black

## Haven Framed Collections

## **Sliding Door**















Size (mm)	Aperture (mm)	Adjustment (mm) Alcove Fitting	Adjustment (mm) Side Panel	Code	RRP (ex VAT)	RRP (inc VAT)
1000	380	935 - 995	937 - 997	H5S10CS	£420.40	£504.48
1100	430	1035 - 1095	1037 - 1097	H5S11CS	£439.93	£527.92
1200	480	1135 - 1195	1137 - 1197	H5S12CS	£459.50	£551.39

#### Colour hardware



Polished Chrome

## **Pivot Door**

TOTAL HEIGHT













Size (mm)	Aperture (mm)	Adjustment (mm) Alcove Fitting	Adjustment (mm) Side Panel	Code	RRP (ex VAT)	RRP (inc VAT)
700	425	635 - 695	637 - 697	H5P7CS	£364.35	£437.22
760	485	695 - 755	697 - 757	H5P76CS	£364.35	£437.22
800	525	735 - 795	737 - 797	H5P8CS	£381.27	£457.53
900	625	835 - 895	837 - 897	H5P9CS	£398.23	£477.88

### Colour hardware



Polished Chrome

### **Bi-Fold Door**

TOTAL HEIGHT













Size (mm)	Aperture (mm)	Adjustment Alcove Fitting (mm)	Adjustment Side Panel (mm)	Code	RRP (ex VAT)	RRP (inc VAT)
700	470	645 - 705	647 - 707	H5B7CS	£435.17	£522.20
760	500	675 - 735	677 - 737	H5B76CS	£435.17	£522.20
800	560	735 - 795	737 - 797	H5B8CS	£435.17	£522.20
900	650	825 - 885	827 - 887	H5B9CS	£456.93	£548.32
1000	760	930 - 990	932 - 992	H5B10CS	£500.46	£600.56
1200	965	1140 - 1200	1142 - 1202	H5B12CS	£550.46	£660.56



Polished Chrome

# **Collections Haven Side Panels**

## Haven8 | Side Panels, In-line Panels, Extension Profile

TOTAL HEIGHT 1950 mm











Description	Size (mm)	Adjustment (mm)	Code	RRP (ex VAT)	RRP (inc VAT)
Side Panel	700	640-690	H4R7CS	£389.48	£467.37
Side Panel	760	710 - 735	H4R76CS	£422.58	£507.10
Side Panel	800	750 - 775	H4R8CS	£422.58	£507.10
Side Panel	900	850 - 875	H4R9CS	£460.37	£552.44
Side Panel	1000	950 - 975	H4R10CS	£496.77	£596.12
In-line Panel	200	+ 200mm to door sizes	H4HL2CS	£352.34	£422.81
In-line Panel	300	+ 300mm to door sizes	H4HL3CS	£387.54	£465.05
Extension Profile	1950 High	35mm extra	H4ZEX2S	£106.62	£127.94
Mini-Extension Profile	1950 High	15mm extra	H4ZEX3S	£91.17	£109.40

## Haven6 | Side Panels, In-line Panels, Extension Profile

TOTAL HEIGHT











Description	Size (mm)	Adjustment (mm)	Code	RRP (ex VAT)	RRP (inc VAT)
Side Panel	700	665 - 690	H3R7C	£274.14	£328.97
Side Panel	760	725 - 750	H3R76C	£274.14	£328.97
Side Panel	800	765 - 790	H3R8C	£274.14	£328.97
Side Panel	900	865 - 890	H3R9C	£295.91	£355.09
Side Panel	1000	965 - 990	H3R10C	£316.15	£379.38
In-line Panel	200	+ 200mm to door sizes	H3HL2C	£274.14	£328.97
In-line Panel	300	+ 300mm to door sizes	H3HL3C	£274.14	£328.97
Extension Profile	1900 High	40mm extra	H3ZEX	£73.97	£88.76
Mini-Extension Profile*	1900 High	15mm extra	H3ZEX2	£60.62	£72.75

Colour options for hardware

\*Only available for Polished Chrome.





Polished Chrome add S to codes

Matt Black

## Haven Framed | Side Panels, In-line Panels, Extension Profile

TOTAL HEIGHT











Description	Size (mm)	Adjustment (mm)	Code	RRP (ex VAT)	RRP (inc VAT)
Side Panel	700	630-690	H5R7CS	£274.14	£328.97
Side Panel	760	690-750	H5R76CS	£274.14	£328.97
Side Panel	800	730-790	H5R8CS	£274.14	£328.97
Side Panel	900	830-890	H5R9CS	£295.91	£355.09
Side Panel	1000	930-990	H5R10CS	£316.15	£379.38
Side Panel	1200	1130-1190	H5R12CS	£366.15	£439.38
In-line Panel	200	+285mm to door size	H5HL2CS	£274.14	£328.97
In-line Panel	300	+335mm to door size	H5HL3CS	£274.14	£328.97
In-line Panel	400	+410mm to door size	H5HL4CS	£300.00	£360.00
Extension Profiles	-	-	H5ZEXS	£73.97	£88.76

## Wetroom Panels Collections

## **Liberty | Wetroom Panels** with Clear Glass













#### **Panels**

Description	Size (mm)	Adjustment (mm)	Code	RRP (ex VAT)	RRP inc VAT)
Clear Glass Corner Panel	757	±7.5mm	KLCP813	£477.43	£572.92
Clear Glass Corner Panel	857	±7.5mm	KLCP913	£505.50	£606.60
Clear Glass Corner Panel	957	±7.5mm	KLCP1013	£533.61	£640.33
Clear Glass Corner Panel	1057	±7.5mm	KLCP1113	£561.67	£674.01
Clear Glass Corner Panel	1157	±7.5mm	KLCP1213	£589.76	£707.72
Clear Glass Pivoting Deflector Panel	343	N/A	KLSPM313	£294.83	£353.79

### Square Brace Bars

Description	Size (mm)	Adjustment (mm)	Code Polished Chrome	RRP (ex VAT)	RRP (inc VAT)	Code Add B, BR, PN, N, W	RRP (ex VAT)	RRP (inc VAT)
Low Level Brace Kit	1030	Cut to suit	LBBK4590SQ	£147.63	£177.16	LBBK4590SQ	£162.42	£194.90
Side Panel Brace Kit - use with LBBK4590SQ	1000	Cut to suit	LBBKT90SQ	£147.63	£177.16	LBBKT90SQ	£162.42	£194.90
Ceiling Brace Kit	1030	Cut to suit	LBBKC50SQ	£142.37	£170.85	LBBKC50SQ	£162.42	£194.90

### Colour options for hardware













Polished Chrome add S to codes

Matt Black add B to codes

Brushed Brass add BR to codes

Polished Nickel add PN to codes

Brushed Nickel add N to codes

Matt White add W to codes

## **Liberty | Wetroom Panels** with Fluted Glass













### Panels

Description	Size	Adjustment	Code	RRP	RRP
	(mm)	(mm)		(ex VAT)	inc VAT)
Fluted Glass Corner Panel	757	±7.5mm	KLCP8F	£1,002.31	£1,202.77
Fluted Glass Corner Panel	857	±7.5mm	KLCP9F	£1,067.69	£1,281.23
Fluted Glass Corner Panel	957	±7.5mm	KLCP10F	£1,133.05	£1,359.66
Fluted Glass Corner Panel	1057	±7.5mm	KLCP11F	£1,198.41	£1,438.10
Fluted Glass Corner Panel	1157	±7.5mm	KLCP12F	£1,263.77	£1,516.53
Fluted Glass Pivoting Deflector I	Panel 343	N/A	KLSPM3F	£594.72	£713.66

### **Brace Bars**

Description	Size (mm)	Adjustment	Code Polished Chrome	RRP (ex VAT)	RRP (inc VAT)	Code Add B, BR, PN, N, W	RRP (ex VAT)	RRP (inc VAT)
Low Level Brace Kit	1030	Cut to suit	LBBK4590SQ	£147.63	£177.16	LBBK4590SQ	£162.42	£194.90
Side Panel Brace Kit - use with LBBK4590SQ	1000	Cut to suit	LBBKT90SQ	£147.63	£177.16	LBBKT90SQ	£162.42	£194.90
Ceiling Brace Kit	1030	Cut to suit	LBBKC50SQ	£142.37	£170.85	LBBKC50SQ	£162.42	£194.90
Floor to Ceiling brace kit+	2700	Cut to suit	RF2C8KITSQ	£159.03	£190.83	RF2C8KITSQ	£174.91	£209.89











Polished Chrome add S to codes

Matt Black add B to codes

Brushed Brass Polished Nickel add BR to codes add PN to codes

Brushed Nickel add N to codes

Matt White add W to codes

## **Collections Wetroom Panels**

## **Liberty | BlackFrid Wetroom Panels** with Matt Black Finish

TOTAL HEIGHT  $2000 \, \text{mm}$ 











#### **Panels**

Description	Size (mm)	Adjustment (mm)	Code	RRP (ex VAT)	RRP (inc VAT)
Black Grid Corner Panel	757	±7.5mm	KLCP8GPB	£668.21	£801.86
Black Grid Corner Panel	857	±7.5mm	KLCP9GPB	£711.77	£854.13
Black Grid Corner Panel	957	±7.5mm	KLCP10GPB	£755.36	£906.43
Black Grid Corner Panel	1057	±7.5mm	KLCP11GPB	£798.94	£958.73
Black Grid Corner Panel	1157	±7.5mm	KLCP12GPB	£842.52	£1,011.02
Black Grid Pivoting Deflector Panel	343	N/A	KLSPM3GPB	£396.49	£475.78

### Brace Bars

Description	Size (mm)	Adjustment (mm)	Code	RRP (ex VAT)	RRP (inc VAT)
Low Level Brace Kit	1030	Cut to suit	LBBK4590SQB	£162.42	£194.90
Side Panel Brace Kit - use with LBBK4590SQB	1000	Cut to suit	LBBKT90SQB	£162.42	£194.90
Ceiling Brace Kit	1030	Cut to suit	LBBKC50SQB	£162.42	£194.90

### Colour hardware



Matt Black

## **Innov8** | Framed Wetroom Panels with Clear or Fluted Glass

TOTAL HEIGHT 2032 mm











### **Corner Panels**

Size (mm)	Glass	Adjustment (mm)	Code	RRP* (ex VAT)	RRP* (inc VAT)
700	Clear	695-720	N2SP713	£599.50	£719.40
800	Clear	795-820	N2SP813	£627.00	£752.40
900	Clear	895-920	N2SP913	£682.00	£818.40
1000	Clear	995-1020	N2SP1013	£737.00	£884.40
1200	Clear	1195-1220	N2SP1213	£792.00	£950.40
700	Fluted	695-720	N2SP7F	£680.00	£816.00
800	Fluted	795-820	N2SP8F	£720.00	£864.00
900	Fluted	895-920	N2SP9F	£800.00	£960.00
1000	Fluted	995-1020	N2SP10F	£880.00	£1,056.00
1200	Fluted	1195-1220	N2SP12F	£980.00	£1,176.00

### Square Brace Bars

Description	Size (mm)	Adjustment (mm)	Code Add B or BBR	RRP* (ex VAT)	RRP* (inc VAT)
Back to Wall Brace Kit	1030	Cut to suit	NBBK90SQ	£162.42	£194.90
Ceiling Brace Kit	1030	Cut to suit	NBBKC50SQ	£162.42	£194.90







Polished Chrome add S to codes

Matt Black add B to codes

Brushed Brass add BBR to codes

# Wetroom Panels Collections

## **Innov8** | Pivoting Wetroom Panels

TOTAL HEIGHT 1967 mm



Please note: Lead time of 3-4 weeks.

GLASS THICKNESS 8





Size (mm)	Frame	Adjustment (mm)	Code	RRP (ex VAT)	RRP (inc VAT)
400	Polished Chrome	360-380mm	N2FSPM413S	£539.00	£646.80
500	Polished Chrome	460-480mm	N2FSPM513S	£572.00	£686.40
800	Polished Chrome	760-780mm	N2FSPM813S	£660.00	£792.00
900	Polished Chrome	860-880mm	N2FSPM913S	£715.00	£858.00
400	Matt Black	360-380mm	N2FSPM413B	£539.00	£646.80
500	Matt Black	460-480mm	N2FSPM513B	£572.00	£686.40
800	Matt Black	760-780mm	N2FSPM813B	£660.00	£792.00
900	Matt Black	860-880mm	N2FSPM913B	£715.00	£858.00

### Colour options for hardware





 ${\sf Polished\,Chrome}$ 

Matt Black

## Innov8 | Folding Wetroom Panels

TOTAL HEIGHT 1967 mm












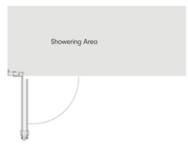
Size (mm)	Adjustment	Code	RRP (ex VAT)	RRP (inc VAT)
800	760 - 780	N2VC813S	£899.98	£1079.97
900	860 - 880	N2VC913S	£966.92	£1160.31
1000	960 - 980	N2VC1013S	£1033.88	£1240.65



Polished Chrome







# **Collections Wetroom Panels**

## Haven Select | Black Grid Wetroom Panels

TOTAL HEIGHT 2000 mm











### **Panels**

Description	Size (mm)	Actual Size (mm)	Adjustment (mm)	Code	RRP (ex VAT)	RRP (inc VAT)
Black Grid Wetroom Panel	800	765	+/- 7.5mm	H8SP8GPB	£440.00	£528.00
Black Grid Wetroom Panel	900	865	+/- 7.5mm	H8SP9GPB	£462.00	£554.40
Black Grid Wetroom Panel	1000	965	+/- 7.5mm	H8SP10GPB	£484.00	£580.80
Black Grid Wetroom Panel	1100	1065	+/- 7.5mm	H8SP11GPB	£517.00	£620.40
Black Grid Wetroom Panel	1200	1165	+/- 7.5mm	H8SP12GPB	£550.00	£660.00
Pivoting Delector Panel	300	343	N/A	H8SPM3GPB	£352.00	£422.40

### **Square Brace Bars**

Description	Max Size	Code	RRP (ex VAT)	RRP (inc VAT)
Low Level Brace Kit*	1030	HBBK4590SQB	£162.42	£194.90
Side Panel Brace Kit - use with HBBK4590SQB	1000	HBBKT90SQB	£162.42	£194.90
Ceiling Brace Kit	1030	HBBKC50SQB	£162.42	£194.90
Floor to Ceiling Brace Kit	2700 high	HF2C8KITSQB	£174.91	£209.89

 $<sup>^*</sup>$ For use straight back to wall or can be cut to  $45^\circ$  if required for corner fixing. N.B. Adjustments are measured from the wall to the inside of the glass.





# Wetroom Panels Collections





- Corner Panel
- Low Level Brace kit



- x2 Corner Panels x2 Floor to Ceiling Brace kit\*\*



- x2 Corner Panel
- Glass to Glass Panel\* - Low Level Brace kit



- x2 Corner Panels
- x2 Low Level Brace kits



- Corner Panel Ceiling Brace kit



- Linear Panel\*



- x2 Corner Panels
- Low Level Brace kit - Side Panel Brace kit



- Corner Panel Pivoting Deflector Panel Low Level Brace kit



- Corner Panel (in Alcove) - Low Level Brace kit

- Fixed Deflector Panel\* - Low Level Brace kit

- Corner Panel

- Floor to Ceiling Brace kit\*

- Please note:

  \* Only available for
  Polished Chrome and Matt Black
- \*\* Not available in Gun Metal and Brushed Bronze



- x2 Pivoting deflector panels
- x2 Low Level Brace kit



- x2 Floor to Ceiling Brace kit\*\*
- Linear Panel\* - x2 Low Level Brace kit

## **Collections Wetroom Panels**

## **Haven Select** | Wetroom Panels

TOTAL HEIGHT  $2000 \, \text{mm}$ 

### 8mm Glass

### 10mm Glass

Description	Polished Chrome	Matt Black	Brushed Brass	Brushed Nickel	Gum Metal	Brushed Bronze	Actual Width (mm)	Code	RRP (ex VAT)	RRP (inc VAT)	Actual Width (mm)	Code	RRP (ex VAT)	RRP (inc VAT)
Corner Panels														
400 Corner Panel	•	•	•	•	•	•	365	H8SP4C	£293.99	£352.78	350	H10SP4C	£303.78	£364.53
500 Corner Panel	•	•	•	•	•	•	465	H8SP5C	£307.33	£368.79	450	H10SP5C	£329.60	£395.52
600 Corner Panel	•	•	•	•	•	•	565	H8SP6C	£320.66	£384.79	550	H10SP6C	£365.21	£438.25
700 Corner Panel	•	•	•	•	•	•	665	H8SP7C	£334.04	£400.84	650	H10SP7C	£383.03	£459.64
760 Corner Panel	•	•	•	•	•	•	725	H8SP76C	£342.95	£411.54	710	H10SP76C	£396.39	£475.66
800 Corner Panel	•	•	•	•	•	•	765	H8SP8C	£347.40	£416.88	750	H10SP8C	£405.30	£486.35
900 Corner Panel	•	•	•	•	•	•	865	H8SP9C	£360.77	£432.92	850	H10SP9C	£423.12	£507.74
1000 Corner Panel	•	•	•	•	•	•	965	H8SP10C	£378.58	£454.29	950	H10SP10C	£445.38	£534.45
1100 Corner Panel	•	•	•	•	•	•	1065	H8SP11C	£403.52	£484.23	1050	H10SP11C	£474.79	£569.75
1200 Corner Panel	•	•	•	•	•	•	1165	H8SP12C	£428.46	£514.15	1150	H10SP12C	£504.19	£605.02
1400 Corner Panel	•	•	•	•	•	•	1365	H8SP14C	£453.40	£544.08	1350	H10SP14C	£533.58	£640.29
Deflector Panel (includes	fixed or	pivoti	ng corn	er fixin	g kit) 1	80° Mc	vement –	Inward Opening o	nly					
200 Fixed Deflector Panel	•	•	_	_	_	_	226	H8SPL2C	£217.84	£261.41	226	H10SPL2C	£258.32	£309.99
200 Pivoting Deflector Panel	•	•	•	•	•	•	243	H8SPM2C	£280.60	£336.72	243	H10SPM2C	£333.93	£400.71
300 Pivoting Deflector Panel	•	•	•	•	•	•	343	H8SPM3C	£288.40	£346.08	343	H10SPM3C	£343.20	£411.84
400 Pivoting Deflector Panel	•	•	•	•	•	•	443	H8SPM4C	£296.18	£355.41	443	H10SPM4C	£352.46	£422.95
Linear Panel (includes free	standin	g floor i	fixing k	it).										
1000 Linear Panel	•	•	_	_	_	_	955	H8LP10C	£378.58	£454.29	940	H10LP10C	£445.38	£534.45
1100 Linear Panel	•	•	_	_	_	_	1055	H8LP11C	£403.52	£484.23	1040	H10LP11C	£474.79	£569.75
1200 Linear Panel	•	•	_	_	_	_	1155	H8LP12C	£428.46	£514.15	1140	H10LP12C	£504.19	£605.02
1400 Linear Panel	•	•	_	_	_	_	1355	H8LP14C	£453.40	£544.08	1340	H10LP14C	£533.58	£640.29
Glass to Glass Panel (inc	cludes f	reestar	nding fl	oor fixi	ng kit).									
600 Glass to Glass Panel	•	•	_	_	_	_	567	H8FP6C	£320.66	£384.79	556	H10FP6C	£365.21	£438.25
700 Glass to Glass Panel	•	•	_	_	_	_	667	H8FP7C	£334.04	£400.84	656	H10FP7C	£383.03	£459.64
760 Glass to Glass Panel	•	•	_	_	_	_	727	H8FP76C	£342.95	£411.54	716	H10FP76C	£396.39	£475.66
800 Glass to Glass Panel	•	•	_	_	_	_	767	H8FP8C	£347.40	£416.88	756	H10FP8C	£405.30	£486.35
900 Glass to Glass Panel	•	•	_	_	_	_	867	H8FP9C	£360.77	£432.92	856	H10FP9C	£423.12	£507.74
1000 Glass to Glass Panel	•	•	_	_	_	_	967	H8FP10C	£378.58	£454.29	956	H10FP10C	£445.38	£534.45
1100 Glass to Glass Panel	•	•	_	_	_	_	1067	H8FP11C	£403.52	£484.23	1056	H10FP11C	£474.79	£569.75
1200 Glass to Glass Panel	•	_	_	_	_	_	1167	H8FP12C	£428.46	£514.15	1156	H10FP12C	£504.19	£605.02

### Colour options for hardware

























## Haven Select | Vinyl Floor Contour Profile Kit







# **Wetroom Panels** Collections



## **Collections Wetroom Panels**

## **Haven Select | Wetroom Panels** with Fluted Glass

TOTAL HEIGHT 2000 mm











Description	Glass Thickness	Actual Width (mm)	Code	RRP (ex VAT)	RRP (inc VAT)		
Corner Panels							
800 Corner Panel	8mm	765	H8SP8FC	£367.58	£441.10		
900 Corner Panel	8mm	865	H8SP9FC	£418.58	£502.30		
1000 Corner Panel	8mm	965	H8SP10FC	£466.58	£559.90		
1100 Corner Panel	8mm	1065	H8SP11FC	£514.58	£617.50		
1200 Corner Panel	8mm	1165	H8SP12FC	£692.58	£831.10		
Deflector Panel (180° Movement – Inward Opening only)							
300 Pivoting Deflector Panel	8mm	343	H8SPM3FC	£322.58	£387.10		

### Colour options for hardware













Polished Chrome add S to codes

Matt Black add B to codes

Brushed Brass add BR to codes

Brushed Nickel add N to codes

Gun Metal add GM to codes

Brushed Bronze add BZ to codes





- x2 Corner Panels
- x2 Floor to Ceiling Brace kit\*\*



- x2 Corner Panels
- x2 Low Level Brace kits



- Corner Panel
- Ceiling Brace kit



- x2 Corner Panels
- Low Level Brace kit
- Side Panel Brace kit



- Corner Panel
- Pivoting Deflector Panel
- Low Level Brace kit



- Low Level Brace kit



- x2 Corner Panels
- Pivoting Deflector Panel
- Low Level Brace kit




- Corner Panel
- Floor to Ceiling Brace kit\*\*

\*\* Not available in Gun Metal and Brushed Bronze

## Haven Select | Vinyl Floor Contour Profile Kit







## Wetroom Panels Collections

## Haven Select | Round Brace Bars



Description	Max Size	Adjustment	Code Polished Chrome	RRP (ex VAT)	RRP (inc VAT)
Low Level Brace Kit*	1030	Cut to suit	HBBK4590	£147.63	£177.16
Side Panel Brace Kit (use with HBBK4590)	1000	Cut to suit	НВВКТ90	£147.63	£177.16
Ceiling Brace Kit	1030	Cut to suit	HBBKC50	£142.37	£170.85
Floor to Ceiling Brace Kit	2700 high	Cut to suit	HF2C8KIT	£159.03	£190.83
Low Level Brace Kit (90° only)	1030	Cut to suit	HBBK90	£114.57	£137.48

\*For use straight back to wall or can be cut to  $45^{\circ}$  if required for corner fixing as illustrated in 1 and 1(b). N.B. Adjustments are measured from the wall to the inside of the glass.

### Colour options for hardware





Polished Chrome

Matt Black

Please note: Matt Black is only available for Low Level Brace Kit, the code of Matt Black is HBBK4590B, HBBK90B.











Low Level Brace Kit (90° only) HBBK90

## Haven Select | Square Brace Bars



Description	Max Size (mm)	Code Polished Chrome	RRP (ex VAT)	RRP (inc VAT)	Code Add B, BR N, GM, BZ	RRP (ex VAT)	RRP (inc VAT)
Low Level Brace Kit*	1030	HBBK4590SQ	£147.63	£177.16	HBBK4590SQ	£162.42	£194.90
Side Panel Brace Kit (use with HBBK4590)	1000	HBBKT90SQ	£147.63	£177.16	HBBKT90SQ	£162.42	£177.16
Ceiling Brace Kit	1030	HBBKC50SQ	£142.37	£170.85	HBBKC50SQ	£162.42	£170.85
Floor to Ceiling Brace Kit	2700 high	HF2C8KITSQ	£159.03	£190.83	HF2C8KITSQ**	£174.91	£209.89

\*For use straight back to wall or can be cut to 45° if required for corner fixing as illustrated in 1 and 1(b). N.B. Adjustments are measured from the wall to the inside of the glass.

### Colour options for hardware







Matt Black





Brushed Nickel add N to codes



Gun Metal add GM to codes



Brushed Bronze add BZ to codes











Please note: The Round and Square Floor to Ceiling Brace kit are only available to suit 8mm Panels.

<sup>\*\*</sup> Not available in Gun Metal and Brushed Bronze.

## **Anti-Slip Trays**







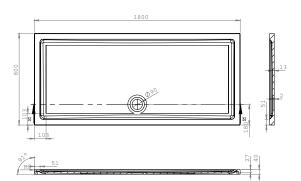


### **Square Trays**

Width (mm)	Depth (mm)	Height (mm)	Code	RRP (ex VAT)	RRP (inc VAT)	
700	700	40	RSTG70	£202.13	£242.56	
760	760	40	RSTG76	£202.13	£242.56	
800	800	40	RSTG80	£227.83	£273.40	
900	900	40	RSTG90	£253.53	£304.24	

### Rectangular Trays

Width (mm)	Depth (mm)	Height (mm)	Code	RRP (ex VAT)	RRP (inc VAT)
800	700	40	RSTG87	£256.10	£307.32
900	700	40	RSTG97	£256.10	£307.32
900	760	40	RSTG976	£256.10	£307.32
900	800	40	RSTG98	£256.10	£307.32
1000	700	40	RSTG107	£279.22	£335.06
1000	800	40	RSTG108	£304.92	£365.90
1000	900	40	RSTG109	£304.92	£365.90
1100	800	40	RSTG118	£304.92	£365.90
1200	700	40	RSTG127	£307.21	£368.65
1200	760	40	RSTG1276	£307.21	£368.65
1200	800	40	RSTG128	£309.21	£371.05
1200	900	40	RSTG129	£313.92	£376.70
1300	800	40	RSTG138	£432.96	£519.55
1400	700	40	RSTG147	£432.96	£519.55
1400	800	40	RSTG148	£442.06	£530.47
1400	900	40	RSTG149	£464.26	£557.11
1500	800	40	RSTG158	£519.33	£623.20
1500	900	40	RSTG159	£519.33	£623.20
1600	700	40	RSTG167	£519.33	£623.20
1600	800	40	RSTG168	£552.37	£662.84
1600	900	40	RSTG169	£563.10	£675.72
1700	700	40	RSTG177	£588.77	£706.52
1700	760	40	RSTG1776	£588.77	£706.52
1700	800	40	RSTG178	£614.77	£737.72
1700	900	40	RSTG179	£627.10	£752.52
1800	800	40	RSTG188	£680.85	£817.02





Riser Kit Height: 100mm

## Colour Finish



White

# **Chrome Waste** included with tray



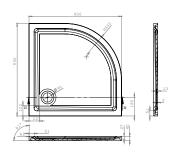




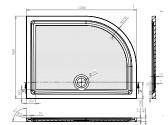
## **Shower Trays** Collections

### **Anti-Slip Quadrant Trays**









**Chrome Waste** included with tray







### Quadrant

Width (mm)	Depth (mm)	Height (mm)	Code	RRP (ex VAT)	RRP (inc VAT)
800	800	40	RSQG80	£266.38	£319.66
900	900	40	RSQG90	£274.08	£328.90

### Offset Quadrant

Width (mm)	Depth (mm)	Height (mm)	Handing	Code	RRP (ex VAT)	RRP (inc VAT)
1000	800	40	Left Hand	RSQG108L	£372.49	£446.99
1000	800	40	Right Hand	RSQG108R	£372.49	£446.99
1200	800	40	Left Hand	RSQG128L	£442.24	£530.69
1200	800	40	Right Hand	RSQG128R	£442.24	£530.69
1200	900	40	Left Hand	RSQG129L	£442.24	£530.69
1200	900	40	Right Hand	RSQG129R	£442.24	£530.69

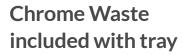
### Colour Finish



White

## **Neo Angle Trays**











Width (mm)	Depth (mm)	Height (mm)	Handing	Code	RRP (ex VAT)	RRP (inc VAT)
900	900	40	-	RNG90	£442.40	£530.88
1200	900	40	Left Hand	RNG129L	£464.22	£557.06
1200	900	40	Right Hand	RNG129R	£464.22	£557.06

Colour Finish





Left Hand



### Innov8 Walk-in Shower Tray



**Chrome Waste** included with tray



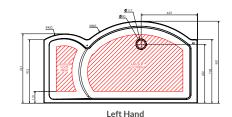




Width (mm)	Depth (mm)	Height	Handing	Code	RRP (ex VAT)	RRP (inc VAT)
1700	700	50	Left Hand	RCG177L	£554.18	£665.02
1700	700	50	Right Hand	RCG177R	£554.18	£665.02

#### Colour Finish





### **Riser Kits**





#### Square & Rectangular

Description	Height	Code	RRP (ex VAT)	RRP (inc VAT)
Riser Kit for RSTG70 - RSGT118	100mm	RSTGRK01	£96.97	£116.36
Riser Kit for RSTG127 - RSTG179	100mm	RSTGRK02	£96.97	£116.36
Riser Kit for RSTG188	100mm	RSTGRK03	£96.97	£116.36

#### Quadrant

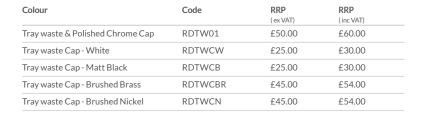
Description	Height	Code	RRP (ex VAT)	RRP (inc VAT)
Riser Kit for Quadrant	100mm	RSQGRK02	£96.97	£116.36

### Tray waste & Cover Cap Spares



The waste flow rate is 39 LPM (Litres per minute)





### Colour options for Waste Cover Cap








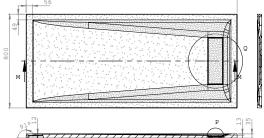




Brushed Brass Brushed Nickel

### **Infinity Slate Trays**





Please note: In case of a frameless or a walk-in type of shower enclosure it is normal to see water escaping the tray or splashing outside of the enclosure. You may consider using a fully framed enclosure or a threshold seal on the edges of the shower tray.







Width (mm)	Depth (mm)	Height (mm)	Code	RRP (ex VAT)	RRP (inc VAT)
800	800	35	IGS80	£510.39	£612.47
1000	800	35	IGS108	£520.71	£624.86
1200	800	35	IGS128	£585.48	£702.57
1200	900	35	IGS129	£621.46	£745.75
1400	800	35	IGS148	£653.84	£784.61
1400	900	35	IGS149	£675.52	£810.62
1500	800	35	IGS158	£675.52	£810.62
1600	800	35	IGS168	£682.69	£819.22
1600	900	35	IGS169	£779.93	£935.92
1700	800	35	IGS178	£779.93	£935.92
1800	800	35	IGS188	£787.03	£944.44
Roman Tray	Waste - No Ca	р	RDTW02	£50.00	£60.00

### Colour Finishes



add W to codes



add B to codes



add G to codes

Waste included with tray

## **Liberty** | Hinged Bath Screen















Glass (mm)	Width (mm)	Adjustment (mm)	Code	RRP (ex VAT)	RRP (inc VAT)
8	805	N/A	KLB13	£714.18	£857.02
10	805	N/A	TLB13	£793.54	£952.25

Power shower approved

#### Colour options for hardware











Brushed Brass add B to codes add BR to codes add PN to codes

Brushed Nickel add N to codes

## **Liberty** | Hinged In-Line Bath Screen















Glass (mm)	Width (mm)	Adjustment (mm)	Code	RRP (ex VAT)	RRP (inc VAT)
8	1011	998 - 1012	KLBV13	£793.54	£952.25
10	1011	998 - 1012	TLBV13	£881.70	£1,058.04

• Power shower approved

#### Colour options for hardware











Polished Chrome

Matt Black


Brushed Brass

Polished Nickel

Brushed Nickel

## **Liberty** | Black Grid Fixed Bath Screen





10







Glass	Width	Adjustment	Code	RRP	RRP	
(mm)	(mm)	(mm)		(ex VAT)	(inc VAT)	
10	800	N/A	KLBSGPB	£672.19	£806.63	

Power shower approved



Matt Black

### Innov8 | Hinged Bath Screen

TOTAL HEIGHT 1500 mm









Size	Adjustment	Code*	RRP	RRP
(mm)	(mm)		(ex VAT)	(inc VAT)
1500 x 910	890 - 910	N2BV213	£751.45	£901.74

\*Please note: Handing side must be specified for the correct codes to be ordered. Then add L for left hand, add R for right hand at the end of code.

Power shower approved

Colour options for hardware







Polished Chrome add S to codes

add B to codes

Brushed Brass add BBR to codes

## Innov8 | Framed Fixed Bath Screen

Image shown as Left hand

TOTAL HEIGHT 1500 mm



GLASS	
8	







Glass	Size (mm)		Adjustment (mm)	Code	RRP (ex VAT)	RRP (inc VAT)
Clear	1500 x	800	785 - 810	NBF158	£572.00	£686.40
Fluted	1500 x	800	785 - 810	NBF158F	£620.00	£744.00
Description		Size (mm)	Adjustment	Code Add B or BBR	RRP (ex VAT)	RRP (inc VAT)
Back to Wal	l Brace Kit	1030	Cut to suit	NBBK90SQ	£162.42	£194.90
Ceiling Brac	e Kit	1030	Cut to suit	NBBKC50SQ	£162.42	£194.90

Power shower approved

Colour options for hardware







Polished Chrome

Matt Black

Brushed Brass add BBR to codes

# Innov8 | Inward Folding Bath Screen





8





Size	Adjustment	Code*	RRP	RRP
(mm)	(mm)		(ex VAT)	(inc VAT)
1500 x 900	880 - 900	N2BV13	£751.45	£901.74

\*Please note: Handing side must be specified for the correct codes to be ordered. Then add L for left hand, add **R** for right hand at the end of code.

• Power shower approved

Colour options for hardware





Polished Chrome add S to codes

Matt Black add B to codes

### Lumin8 | Fixed Bath Screen













Size (mm)	Adjustment (mm)	Code	RRP (ex VAT)	RRP (inc VAT)	
1467 x 800	783 - 808	V8BS13B	£359.07	£430.89	

• Power shower approved

Colour hardware



Matt Black

## Lumin8 | Inward Folding Bath Screen

TOTAL HEIGHT











Size	Adjustment	Code	RRP	RRP
(mm)	(mm)		(ex VAT)	(inc VAT)
1500×910	885 - 910	V8BV13B	£490.26	£588.31

Power shower approved

Colour hardware



Matt Black

## Embrace | Standard Pivoting Bath Screen

TOTAL HEIGHT











Size (mm)	Adjustment	Code	RRP (ex VAT)	RRP (inc VAT)
1500 x 820	810 - 835	EB13	£389.91	£467.89

Power shower approved

### Colour options for hardware





Polished Chrome add S to codes

Matt Black add B to codes

### **Embrace** | Black Grid Pivoting Bath Screen

TOTAL HEIGHT 1500 mm











Size	Adjustment	Code	RRP	RRP
(mm)	(mm)		(ex VAT)	(inc VAT)
1500×820	810 - 835	EBGPB	£440.00	£528.00

Power shower approved

Colour hardware



Matt Black

### Haven8 | Fixed Bath Screen

GLASS HEIGHT 1467 mm











Size (mm)	Adjustment (mm)	Code	RRP (ex VAT)	RRP (inc VAT)	
1467 x 800	783 - 808	H4D11CS	£359.07	£430.88	

Power shower approved

Colour hardware



Polished Chrome

## Haven8 | Hinged Bath Screen

GLASS HEIGHT 1500 mm



Image shown as Left hand







Size	Adjustment	Code*	RRP	RRP	
(mm)	(mm)		( ex VAT)	(inc VAT)	
1500 x 835	810 - 835	H4D12CS	£531.71	£638.05	

\*Please note: Handing side must be specified for the correct codes to be ordered. Then add L for left hand, add R for right hand at the end of code.

• Power shower approved



Polished Chrome

### Haven8 | Pivoting Bath Screen













Size	Adjustment	Code	RRP	RRP
(mm)	(mm)		(ex VAT)	(inc VAT)
1500×835	810 - 835	H4D3CS	£455.75	£546.90

• Power shower approved

Colour hardware



Polished Chrom

## Haven8 | Inward Folding Bath Screen

GLASS HEIGHT











Size (mm)	Adjustment	Code	RRP (ex VAT)	RRP (inc VAT)
1500 x 910	885 - 910	H4D6CS	£490.26	£588.31

Power shower approved

### Colour hardware



Polished Chrome

## Haven6 | Standard Pivoting Bath Screen

GLASS HEIGHT 360 mm











Description	Size (mm)	Adjustment (mm)	Code	RRP (ex VAT)	RRP (inc VAT)
Standard Bath Screen	1360 x 820	810 - 825	H2D3CS	£208.70	£250.44
Supplementary Sealing Kit	_	-	BSP001	£43.38	£52.06

• Suitable for all standard bath mixer and electric showers



Polished Chrome

# **Collections Bath Screens**

## Haven6 | Curved Inward Folding Bath Screen

GLASS HEIGHT 1500 mm









Size	Adjustment	Code*	RRP	RRP
(mm)	(mm)		( ex VAT)	( inc VAT)
1500 x 910	885 - 910	H2D9CS	£353.64	£424.37

\*Please note: Handing side must be specified for the correct codes to be ordered. Then add L for left hand, add R for right hand at the end of code.

• Power shower approved

Colour hardware



Polished Chrome

Image shown as Left hand

## Haven6 | Angled Pivoting Bath Screen with Towel Handle

GLASS HEIGHT











Size	Adjustment	Code	RRP	RRP
(mm)	(mm)		(ex VAT)	(inc VAT)
1500 x 850	850 - 875	H2D1CS	£248.06	£297.67

- Suitable for all standard bath mixer and electric showers
- Not recommended for use with pumped or pressurised systems

#### Colour hardware



Polished Chrome

## Haven6 | Curved Pivoting Bath Screen

GLASS HEIGHT 1360 mm











Description	Size (mm)	Adjustment	Code	RRP (ex VAT)	RRP (inc VAT)
Curved Bath Screen	1360 x 820	810 - 825	H2D2CS	£208.70	£250.44
Supplementary Sealing Kit	-	_	BSP001	£43.38	£52.06

Suitable for all standard bath mixer and electric showers



Polished Chrome

### Haven6 | Fixed Bath Screen













Size (mm)	Adjustment (mm)	Code	RRP (ex VAT)	RRP (inc VAT)	
1467 x 800	787 - 812	H2D11CS	£303.82	£364.58	
1467 x 800	787 - 812	H2D11CB	£303.82	£364.58	

• Power shower approved

Colour options for hardware





Polished Chrome

Matt Black

### Haven6 | Standard Pivoting Bath Screen

GLASS HEIGHT











Size (mm)	Adjustment (mm)	Code	RRP (ex VAT)	RRP (inc VAT)	
1500 x 815	810 - 825	H2D10CS	£389.91	£467.89	
1500 x 815	810 - 825	H2D10CB	£389.91	£467.89	

• Power shower approved

Colour options for hardware





Polished Chrome

Matt Black

## Haven6 | Inward Folding Bath Screen













Description	Size (mm)	Adjustment (mm)	Code	RRP (ex VAT)	RRP (inc VAT)
Inward Folding	1500 x 910	885 - 910	H2D6CS	£414.93	£497.92
Inward Folding	1500 x 910	885 - 910	H2D6CB	£414.93	£497.92
Over-Width Inward Folding	1500 x 975	950 - 975	H2D8CS	£414.93	£497.92
Over-Width Inward Folding	1500 x 975	950 - 975	H2D8CB	£414.93	£497.92

Power shower approved

Colour options for hardware





Polished Chrome

Matt Black

### Lumin8 | Mini Fixed Bath Screen













Description	Adjustment (mm)	Code	RRP (ex VAT)	RRP (inc VAT)
Mini-Fixed Panel	243 - 257	V8CC113S	£222.71	£267.25
Mini-Fixed Panel with Curtain Rail	243 - 257	V8CC213S	£296.92	£356.31

Colour hardware



Polished Chrome

# **HOTEL & PROJECTS**

Roman's International team work closely with distribution and retail partners all over the world. The team has worked on a number of diverse Hotel, Residential &Hospitality Projects, which have been undertaken in a variety of different countries.

















































**OTHER BRANDS** 













### **Double Hanging Basket with Hooks**





#### Colour options









RRP

(ex VAT)

£241.43

£255.93

£276.40

Code

RSB01

RSB01B

RSB01BR

RRP

(inc VAT)

£289.71

£307.11

£331.68

Polished Chrome

Depth

(mm)

125

125

125

Matt Black

Height

(mm)

765

765

765

Width

(mm)

220

220

220

Brushed Brass

Colour

Polished Chrome

Matt Black

Brushed Brass

Large Curved Corner Basket



Height

73

73

Depth

224

224

224

Width

296

296

296





Code

RSB02

RSB02B





RRP

(inc VAT)

£149.23

£158.22

£170.88

Polished Chrome Matt Black Brushed Brass

RRP

RSB02BR £142.40

(exVAT)

£124.36

£131.85

Stepped Soap Basket



Colour option



Polished Chrome

Depth	Width	Height	Code	RRP	RRP
(mm)	(mm)	(mm)		(ex VAT)	(inc VAT)
131	260	57 & 29	RSB03	£111.56	£133.87

Large 'L' Shaped Corner Shower Basket

Polished Chrome

Matt Black

**Brushed Brass** 



Colour option



Polished Chrome

Depth	Width	Height	Code	RRP	RRP
(mm)	(mm)	(mm)		(ex VAT)	(inc VAT)
115/125	255/270	99	RSB04	£162.79	£195.35

## Large Rectangular Shower Basket



Colour option



Polished Chrome

Depth	Width	Height	Code	RRP	RRP
(mm)	(mm)	(mm)		(ex VAT)	(inc VAT)
120	260	95	RSB06	£124.36	£149.23

### **Double Corner Shower Basket** with Hooks



Height

399

399

399

Width

293

293

293

Depth

224

224

224

Colour options







Matt Black

Brushed Brass

£288.96



Polished Chrome

Colour options



Matt Black



Brushed Brass

۰	01101100	0111 01110	1.1000	D.10101

Colour	Code	RRP (ex VAT)	RRP (inc VAT)
Polished Chrome	RSB05	£210.34	£252.41
Matt Black	RSB05B	£222.96	£267.55

RSB05BR £240.80

Depth (mm)	Width (mm)	Height (mm)	Colour	Code	RRP (ex VAT)	RRP (inc VAT)
106	215	391	Polished Chrome	RSB07	£170.10	£204.12
106	215	391	Matt Black	RSB07B	£180.30	£216.36
106	215	391	Brushed Brass	RSB07BR	£194.72	£233.66

Double Rectangular 'single wall' Shower Basket

## Roman Shower Blade (includes spare blade part)

**Brushed Brass** 



Colour options







Polished Chrome Matt Black

Brushed Brass

### **Black Grid Mirrors**

with Hooks



Colour option



Matt Black

Colour	Code	RRP (ex VAT)	RRP (inc VAT)	
Polished Chrome	RSB0100	£48.47	£58.16	
Matt Black	RSB0100B	£51.38	£61.66	
Brushed Brass	RSB0100BR	£55.49	£66.59	

Colour	Size (mm)	Code	RRP (ex VAT)	RRP (inc VAT)
Square Black Grid Mirror	950 x 950	MIR01	£185.96	£223.15
Rectangle Black Grid Mirror	800 x 600	MIR03	£156.77	£188.13
Rectangle Black Grid Mirror	700 x 500	MIR04	£143.65	£172.38
Arched Black Grid Mirror	1100 x 750	MIR02	£216.92	£260.30

### **ULTRA CARE**



Size (ml)	Code	Cost (inc VAT)
946	RUC03	£18.40

Buy online at www.romanathome.com

### Restoration & Maintenance Kit



Ultra Scrub 100ml Surface Stain Cleanser

Ultra Shield 100ml Glass and Surface Stain Cleanser

**Ultra Care 120ml** Glass and Surface Protector

Size	Code	Cost	
(ml) 3 Bottles	RUC14	(inc VAT) £35.00	

Buy online at www.romanathome.com

## **Environmental**









# ALL WASTE IS SEGREGATED INTO RECYCLABLES & NON-RECYCLABLES

## **TRAYS**

Shower Trays and Basins are made from Roman Stone which is manufactured using natural materials - mostly recycled stone and resin. Roman Stone is easily recycled at it's end of life and can be reground and reused back at it's original value and purpose.

## ISO

14001 is a crucial pathway into sustainable manufacturing. It introduces the concept of measurement into every process and action. Targets and goals are constantly set to implement continuous improvement.

# **CARBON NEUTRAL**

Roman achieved carbon neutral certification from the Carbon Trust in 2021. Roman have achieved certification to cover Scopes 1, 2 and 3. Audits, measurement and ongoing Carbon reduction are embedded into all activity.

# **MADE IN BRITAIN**

All Roman products are proudly made in Britain and carry the Mark.

# **CIRCULAR ECONOMY**

Circular economy principles are embedded throughout Roman's supply chain which entirely focuses upon very high levels of recycling before and after the life of the product.

All Roman products are manufactured from recycled materials

All Roman Products can be easily recycled at end of life

End of life materials can be used again for production at their original value

# **CE MARK**

All Roman Products meet and exceed approved testing standards. A key facet of sustainability is adherence to Standards - this is often overlooked. The use of substandard materials or products simply means they will fail and need to be replaced.

# **ALUMINIUM**

100% of Roman aluminium is recycled material - empirically proven due to Roman's two aluminium plants.

# **GLASS**

Glass is currently running at 80% recycled content. This has moved sharply upwards over the last 5 years and we anticipate to be able to move to 100% over the next 3 years. Glass is extremely easy to recycle and reuse.

# PACKAGING

All packaging is manufactured from corrugated cardboard which is already 100% recycled before use and extremely easy to recycle after use.

In 2022 Roman physically returned and recycled 700,000 square metres of packaging.

## **BRASS**

All brass is 100% recycled material before use.

# UNGC

Roman is a committed member of the United Nations Global Compact and the Sustainable Development Goals are embedded in all processes.

## **Environmental**











### Recycling your product

### **Packaging**

As an ISO14001 Registered Company, Roman takes recycling very seriously at all levels. All cardboard is already manufactured from recycled paper, but our packaging itself is designed for recycling. Please ensure that the cardboard packaging is taken to a local cardboard recycling point or to a local recycling depot.

#### End of Life (EOL)

EOL recycling is taken into account from the initial design stages to ensure all aspects of the Roman products can be recycled for future use. The Aluminium, Brass Alloys, Glass (and Solid Surface Material with Roman Stone Trays) can be easily recycled at your local Licensed Recycling Centre (LRC). If you are unable to access an LRC, then Roman can arrange to coordinate a pick-up of your product for a modest transport charge.











REDUCED 7% **OFTOTAL WASTE GENERATED** 







# **Bespoke Service**

Roman's Bespoke Service allows you to build a made to measure Shower Enclosure, Wetroom Panel or Bath Screen, to perfectly suit your available space.

Send us your showering area and ideas and we can help you create a unique environment for yourself.



- Made to measure items which fit almost anywhere
- All products made in accordance with your own measurements
- We endeavour to provide fast and efficient answers to all your questions
- Cost effective solutions
- Many designs to suit all tastes
- Measure and fit service available

### Bespoke Services available:

- Reduced height
- Reduced width
- Clear, frosted or printed glass
- Angled/Shaped glass

To order a Bespoke Service all you have to do is simply choose which product you would like, then follow these six easy steps:

- Take your drawings to your nearest retailer who will fax them to Roman. For your nearest retailer contact Roman Customer Relations on 01325 328033 or visit www.roman-showers.com
- 2. Roman will then send a quotation to your retailer for them to discuss with you
- 3. If you are happy with this quotation Roman will produce a drawing to illustrate what your final product will look like. Note: Roman will make all drawings in accordance to your measurements and unless otherwise requested, an adjustment allowance will be included. Please specify your adjustment allowance prior to ordering.
  - Roman will then fax the drawing to your retailer who will pass this on to you. This drawing will be in the form
    of a fax back agreement for you to sign\*.
- 5. Once Roman receives the agreement work will begin on your product.
- 6. You will receive your product within 5-6 weeks.

 $^*$ Once this agreement is signed you will be liable for any changes should you cancel your order.

## **Guarantee**

Roman shower enclosures have been tested and fully conform to the scope and relevant characteristics of BS EN14428:2015 (Shower Enclosures - Functional requirements and test methods), to meet the requirements of the mandate given under the EU Construction Product Directive (89/106/EEC).

As a result of full compliance to the directive and harmonized standard; Roman shower enclosures carry the 'CE' mark and are accompanied by a declaration of performance. (Available to view on www.roman-showers.com)

The CE marking indicates Roman shower enclosures conform to all essential requirements of European health and safety and environmental protection legislation. The conformity is mandatory, and allows Roman products to be legally placed on the market anywhere in the European Economic Area.

Any newly manufactured products from the 1st January 2021 will have the new UKCA mark applied as per government guidelines.

The UKCA (UK Conformity Assessed) marking is a new UK product marking that will be used for goods being placed on the market in Great Britain (England, Wales and Scotland). It covers most goods which previously required the CE marking.

Please note: this will only apply to any new products manufactured from 1st January 2021, any products held in stock will still be able to display the CE mark.

Additionally all Roman trays fully conform to EN14527:2016.









# Important Product Details

- Enclosures and screens carry a Lifetime manufacturer's guarantee if products an
  installed according to the installation instructions see guarantee criteria to the
  right
- Simple and clear installation instructions are included with all Roman Products
- Roman products are available for Virtual Worlds design service. For more information contact Roman Customer Relations on 01325 328033
- Any guarantee variations are indicated separately
- All guarantee forms supplied with installation instructions must be completed and returned to Roman within 60 days to validate the lifetime guarantee otherwise only a statutory 12 month guarantee will apply.
- All Roman Bath Screens and Enclosures are manufactured using toughened safety glass which complies to BSFN12150.
- All Roman Bath Screens and Enclosures are tested in accordance with BSEN14428
   Shower enclosures, functional requirements and test methods.
- Roman's toughened glass is completely safe for use in our shower enclosures and both expression providing our products are installed associated to our suidolines.
- It is important to note, that the glass must not be mounted or 'pinched' in such a way that would cause a stress point to develop in the glass. In addition, it must not be subjected to any sharp impact or severe temperature fluctuation which may also
- Roman's toughened glass is physically and thermally significantly stronger than standard glass. However a significant impact (or stress as outlined above) can cause toughened glass to break. In the event of breakage, toughened glass will break safely into small fragments in line with all relevant standards.
- All heights quoted for enclosures and bath screens are from the top of the shower tray or bath.
- All fixings are hidden on Roman products.
- The term "Silver" and "Nickel" describes the colour of the aluminium finish. No silver metal is included in any Roman products.
- All fixings and pivot pins are manufactured from stainless steel this adds grea strength and durability to Roman products.
- All seals and gaskets on Roman products are manufactured from colourless PVC
- Roman over-bath products are not designed for baths with shaped or stepped fronts or integral soap dishes.
- The design rights of these products are owned by Roman Limited. All rights reserved.
- Roman recommends only the use of Roman Trays with Roman Shower Enclosures
- For compatibility of Roman enclosures with steam generators please contac Roman Customer Relations for advice on 01325 328033.
- Where indicated that products are suitable for use with steam generators, this
  refers to the performance of the product components. We do not however sugges
  that the product will have complete steam integrity.
- Due to the nature of wetroom panel products, water integrity cannot be guaranteed. Please consult your installer.
- We make every effort to ensure that your product reaches you in perfect condition.
   However, please be advised that all toughened glass panels are not covered by our guarantee if installed incorrectly or are subject to misuse. Roman's toughened glass is physically and thermally stronger than standard glass. However any significant impact may cause the glass to shatter in as safe a manner as possible and in accordance with the British and European standard (BS EN14428).

## Guarantee

Roman Ltd. guarantees all Shower Enclosures,Bath Screens and Roman Solid Surface Trays against faulty materials or manufacture for LIFE, provided they have been installed, used and maintained in accordance with our instructions.

All Roman product guarantees must be completed and returned within 60 days of purchase to validate the relevant guarantee. Failure to meet this deadline will result in a statutory 1 year guarantee on all products.

Should a claim arise, Roman Ltd. Customer Relations will investigate the issue. As part of this investigation we request that the following conditions be satisfied:

- Proof of purchase at the time of the claim
- 2. The guarantee applies to the original purchaser only and is non transferable
- The product has been fitted/installed in accordance with Roman Ltd. fixing instructions, local bylaws and general good plumbing practice
- The product has been maintained and cared for in accordance with ou instructions (including regular and appropriate cleaning).

If in our opinion the product has been modified, misused, neglected, wilfully or accidentally damaged, we can accept no responsibility for failure.

Roman Ltd. or its representatives must be given the opportunity to inspect the product in the installed condition. Callouts may be chargeable depending upor circumstances.

Should any products included in the Lifetime guarantee be used for Commercia use i.e. leisure clubs, schools, hospitals, student accommodation, hotels or residential homes, only a 5 year guarantee will be applicable.

If in our opinion the product fails due to faulty materials or manufacture and that the conditions above have been met, Roman Ltd. will arrange for a specialist Roman Technical Sales Representative to repair or replace that item at our option Roman Ltd. believes in continuous improvement. If in our opinion the product has failed under the terms of the Guarantee and a replacement is offered but identical goods are no longer available, Roman Ltd. will endeavour to replace it with our nearest equivalent product. For countries outside of the UK and Republic of Ireland, where a product has failed due to faulty materials or manufacture, a replacement product or product part will be offered only

Should Roman Ltd. carry out work as a result of a claim but subsequently it is revealed that the product has been abused or improperly installed, we reserve the right to charge the customer for the expense incurred.

The liability of Roman Ltd. is limited to the product supplied by Roman Ltd. and does not extend to consequential loss or damage arising from the defective product.

This Guarantee, which is effective for products purchased after February 1st 2006, states our entire liability and is offered to customers acquiring our products as consumers, not in the course of trade or business. Ex displays or products reinstalled from their original position are not covered under this guarantee.

usage and are therefore covered on all products for 1 year from installation.

Roman products not included in the Lifetime Guarantee are Roman Acrylic Trays

Roman Ultra Care pre-coat is not covered by this guarantee and it must be maintained by applying Ultra Care from a bottle on an ongoing basis.

Commercial projects with specific guarantee requirements can be subject to negotiation and agreement on a project by project basis. Any such agreements must be confirmed in writing prior to product supply or commencement in project works.

This guarantee does not affect your statutory rights

This guarantee is wholly applicable in the U.K. and Republic of Ireland – export conditions as indicated

Roman Ltd

Whitworth Avenue, Aycliffe Business Park, County Durham, DL5 6YN Tel: 01325 311318 Fax: 01325 319889 www.roman-showers.com













#### ROMAN HEAD OFFICE

Whitworth Avenue, Aycliffe Business Park, County Durham, DL5 6YN, England, UK.

#### GENERAL RECEPTION

Phone: +44 (0) 1325 311318

#### **UK CUSTOMER RELATIONS**

Phone: +44 (0) 1325 328033 Email: custserv@roman-showers.com

#### **UK SALES**

Phone: +44 (0) 1325 328034 Email: orders@roman-showers.com

#### INTERNATIONAL SALES/CUSTOMER RELATIONS

Phone: +44 (0) 1325 327740

Email: international@roman-showers.com www.roman-showers.com/international

ROMAN - IRELAND

W10F Ladytown Business Park Naas County Kildare

Phone: +353 (0) 45 408 118

Email: irelands ales @roman-showers.com

ROMAN - ASIA PACIFIC

Roman Asia Sdn Bhd (941603-K) No.6, Jalan Olivin, Taman Industri Sungai

43500 Semenyih, Selangor, Malaysia. Phone: +60 (0) 3 8727 8816 Email: romanasia@roman-showers.com **@\$@**©@@ roman-showers.com